

July 29, 2023

IDFCFIRSTBANK/SD/94/2023-24

National Stock Exchange of India Limited Exchange Plaza, Plot No. C - 1, G - Block Bandra-Kurla Complex, Bandra (East) Mumbai 400 051 NSE - Symbol: IDFCFIRSTB BSE Limited Phiroze Jeejeebhoy Towers Dalal Street, Fort Mumbai 400 001 BSE - Scrip Code: 539437

Sub.: Investor Presentation – Unaudited Standalone and Consolidated Financial Results ("Financial Results") of IDFC FIRST Bank Limited ("Bank") for the quarter ended June 30, 2023.

Dear Sir / Madam,

Please find enclosed herewith the Investor Presentation in connection with the Financial Results of the Bank for the quarter ended June 30, 2023 (Q1-FY24).

The above information is also being hosted on the Bank's website at <u>www.idfcfirstbank.com</u>, in terms of the Securities and Exchange Board of India (Listing Obligations and Disclosure Requirements) Regulations, 2015, as amended.

Please take the above on record.

Thanking you,

Yours faithfully, For **IDFC FIRST Bank Limited**

Satish Gaikwad Head – Legal & Company Secretary

Encl.: As above

IDFC FIRST Bank Limited

Corporate Office: IDFC FIRST Bank Tower, (The Square), C-61, G Block, Bandra-Kurla Complex, Bandra (East), Mumbai - 400 051. Tel: +91 22 7132 5500 Fax: +91 22 2654 0354 Registered Office: KRM Towers, 7th Floor, No.1, Harrington Road, Chetpet, Chennai - 600 031. Tel: +91 44 4564 4000 Fax: +91 44 4564 4022 CIN: L65110TN2014PLC097792 bank.info@idfcfirstbank.com www.idfcfirstbank.com



Investor Presentation – Q1 FY24

JDFC FIRST Bank | आई डी एफ सी फररे बेंक

TABLE OF CONTENTS

1	IDFC FIRST Bank Vision
2	Financial Highlights of Q1 FY24
3	Our Approach to building IDFC FIRST Bank
4	Products and Services
5	Deposits and Borrowings
6	Loans and Advances
7	Risk Management & Asset Quality
8	Profitability & Capital
9	Credit Rating
10	Board of Directors
11	Shareholding Pattern
12	Progress on ESG
13	Awards & Recognition

Section 1: Vision

IDFC FIRST Bank Vision

"To build a world class bank in India, guided by ethics, powered by technology and to be a force for social good."



Culture @ IDFC FIRST Bank



"The founding years, which I call the next five years, are particularly important, as the DNA we establish now will be hard to correct later. We will make every effort to sell the right products to customers, avoid mis-selling, avoid selling such third-party products that make wonderful fees for us but at the cost of expensive products for the customer. If we make a mistake, we will apologise and correct it. After all, we do not want to take this Bank to great heights in profits and profitability while having earned any penny that truly does not belong to us."

(Annual Report 2018-19)

partic " of wh corre to sel We want to touch the lives of millions of Indians in avoid produ a positive way by providing high quality banking us but services to them, with particular focus on aspiring pocke mater consumers and entrepreneurs of our new India, using in a tra contemporary technologies mistak it. Afte

(Annual Report 2019-20)

Culture is not just about how things get done around here, it's a much longer list such as, about how people conduct themselves in office and in society, how committed they are to the mission, how to resolve conflicts, not using offensive or abusive words, imbibing the organisation's policy that the customer comes first and so on.

We advise our product teams to design products in such a way that it is meant to be sold to our "near and dear" ones.

 Monthly credits: We have started "monthly" credit of interest on savings accounts, against the industry practice of Quarterly credits. So, our customers and admiration. We aspire to be on that list, and are passionate about building such a bank. We have already sown the seeds for such a bank.

For a country as large and diverse as India, and a country set to be world's third largest economy by 2030, there are few "worldclass" banks in India.

(Annual Report 2019-20)

(Annual Report 2019-20)

(Annual Report 2019-20)

MD and CEO message to employees and shareholders

"





Culture @ IDFC FIRST Bank

After much debate, we settled in on three themes: Ethical **Banking, Digital Banking and** Social Good. This also goes well with our vision statement.

Coding the DNA: By making this seal and sharing with employees, we are attempting to code the DNA of our employees. That's because we are an early stage bank and the DNA code we build will affect the long

(Annual Report 2020-21)

We will not dilute credit norms to get more business. We are very careful with our portfolio quality and we monitor indicators minutely. We rigorously subject the applications through 10 specific filters. We generally reject about 40-60% of the applications received by us based on product category as part of the above stringent filtration process.

regulato Now coming to business, let me answer some key questions financin that may be on your mind. infra cor

(Annual Report 2021-22)

Don't underestimate the power that were of the 50% CASA Bank with a motivated They were powerful and tested lending customers. cheme for machine attached to it. y credit to extension

cholarship express our sincere thanks to our regulator the Reserve raduation Bank of India who have constantly guided us on our approach lowance of and supported us throughout. Our Board members are nis greatly

(Annual Report 2020-21)

CLOSING I have always maintained that we are building a world class bank for the longer run and are not rushing it. We tick all boxes except one. We currently don't make the cut on only one count net profits. I believe we will address this issue in FY23 comprehensively.

get here to th working seriously on the same. The cost to income ratio is operating pro coming down every year since the merger and will continue to trend materially down from hereon. We look forwa

(Annual Report 2021-22)

embers are n identified he Board, s on only a p our focus npare well hence the st reviews, etc. could er publicly, hortcuts to culture and	We are a universal bank with highly diversified sources of income. Apart from lending, we have launched several other new businesses such as cash management, Trade Forex, Wealth management, toll and transit, credit card business, segmented current accounts, start- up banking, and distribution of insurance and investment products.	We know that we are on to a wonderful model, and I am confident that if we stay the course and play with a straight bat, we will meet all aspirations of investors and other stakeholders. Hence, no matter the pressure, we communicate our strategy to all stakeholders in simple terms, stick to the plan, and deliver on the stated strategy. I am confident that with this approach, results will follow, it's only a
the genes	online purchase through a payment gateway and not insist	matter of time.

olders. steps to create forward. Be ure. we would like to to all of our foundation ns, stick to GOVERNA e stated Corporate 0 model. We r at with this of accounti *w*, it's only a prudent risk i compliance priority of our

(Annual Report 2021-22)

have always

ank for the lo

I boxes exce

ustomer orie

rowth poten

iversified b

rowing mark

le currently

rofits. I belie

kpect to see

see a stron

(Annual Report 2021-22)

education, combination

In parallel, a

like e-gov.

about which

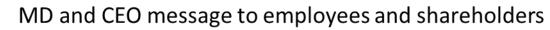
massive lon

our business

Our Bank, ov

for focussed attention on this matter. She has written a note for us on the initiatives of the bank in this report.	the ban also tha services
We believe we will have strong	Yours si
ROE, with the growth potential of a youthful-stage bank and strong	V Vaidy
technology orientation to leverage the future.	Managin IDFC FI

(Annual Report 2021-22)



stress te 2014), d

IL&FS c

Gross a

average

retail cre

years, or

growth a

Corporat

Corpora

lac crore

corpora

capital,

a cuttin

first fea

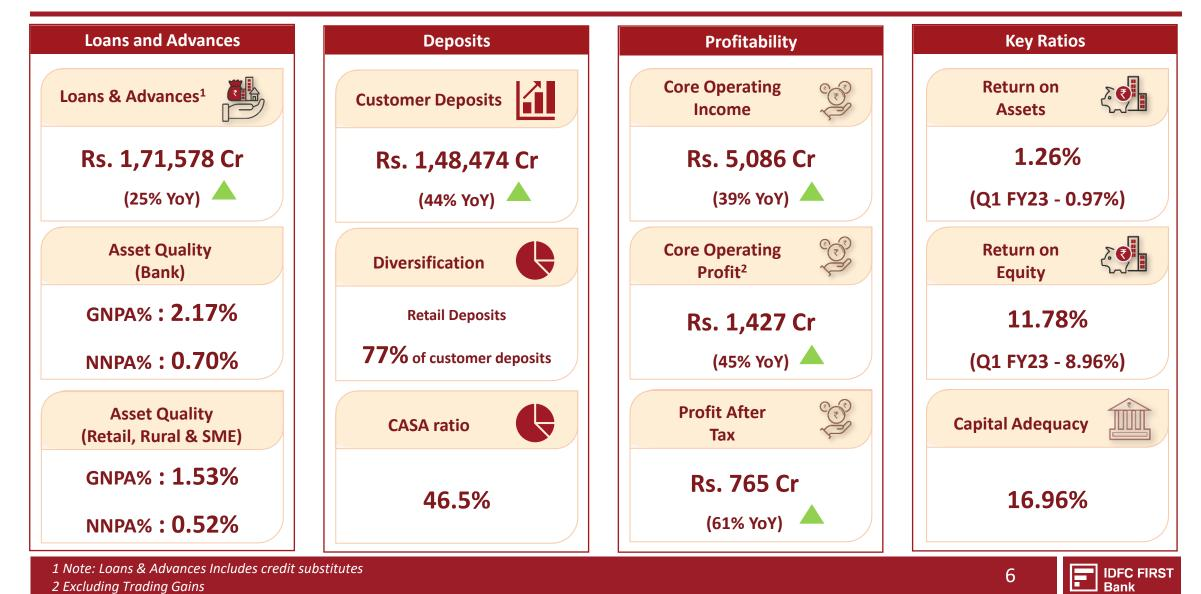
product



Section 2: Financial Highlights of Q1 FY24



Bank At a Glance – Q1 FY24



Key Financial Highlights of Q1 FY24 (YoY movement)

Area	Key Parameters	Q1 FY23	Q1 FY24	Growth (%/bps)			
Assets	Loans & Advances	Rs. 1,37,663 Cr	Rs. 1,71,578 Cr	25%			
	Customer Deposits	Rs. 1,02,868 Cr	Rs. 1,48,474 Cr	44%			
Deposits	CASA Ratio (%)	50.04%	46.47%	-357 bps 🔻			
	GNPA (%) – Bank level	3.36%	2.17%	-119 bps 🔻			
	NNPA (%) – Bank level	1.30%	0.70%	-60 bps 🔻 🔻			
Asset Quality	Provision Coverage Ratio - Bank	73.13%	83.12%	999 bps 🔺			
	GNPA (%) – Retail, Rural & SME	2.12%	1.53%	-59 bps 🔻 🔻			
	NNPA (%) – Retail, Rural & SME	0.93%	0.52%	-41 bps 🔻			
	Profit/(Loss) After Tax	Rs. 474 Cr	Rs. 765 Cr	61%			
Profitability	RoA%	0.97%	1.26%	29 bps			
	RoE%	8.96%	11.78%	282 bps			
Capital	Capital Adequacy Ratio (%)	15.77%	16.96%	119 bps			
1. Total Loans & Advances(incl credit substitutes are Net of IBPC 2. Provision Coverage ratio includes technical write-offs 7							

Key Financial Highlights of Q1 FY24 (QoQ movement)

Area	Key Parameters	Q4 FY23	Q1 FY24	Growth (%/bps)
Assets	Loans & Advances	Rs. 1,60,599 Cr	Rs. 1,71,578 Cr	7%
Denesite	Customer Deposits	Rs. 1,36,812 Cr	Rs. 1,48,474 Cr	9%
Deposits	CASA Ratio (%)	49.77%	46.47%	-330 bps 🔻
1	GNPA (%) – Bank level	2.51%	2.17%	-33 bps 🔻
	NNPA (%) – Bank level	0.86%	0.70%	-15 bps 🔻
Asset Quality	Provision Coverage Ratio - Bank	80.29%	83.12%	283 bps 🔺
	GNPA (%) – Retail, Rural & SME	1.65%	1.53%	-12 bps 🔻
	NNPA (%) – Retail, Rural & SME	0.55%	0.52%	-3 bps 🔍
1	Profit/(Loss) After Tax	Rs. 701 Cr ³	Rs. 765 Cr	9%
Profitability	RoA%	1.23% ³	1.26%	3 bps
	RoE%	12.30% ³	11.78% ⁴	-52 bps 🔻
Capital	Capital Adequacy Ratio (%)	16.82%	16.96%	14 bps

Section 3: Our approach to building IDFC FIRST Bank



Background

- IDFC Limited was a reputed Domestic Financial Institution which was awarded a commercial banking license, and set up IDFC Bank. As part of this process, IDFC Limited transferred its loan assets (largely corporate and infrastructure loans) and liabilities (largely infrastructure bonds and institutional borrowings) to IDFC Bank. In order to diversify into retail, IDFC Bank was looking for a successful retail franchise to merge with.
- Capital First Limited, was a retail & SME focused NBFC with proven track record of growth (5 year CAGR of 29%), asset quality (GNPA ~2%, NNPA ~1%) and profitability (5 year CAGR of 56%). The company grew from Rs. 94 crores in 2010 to Rs. 32000 crores in March 2018. Capital First was looking for a commercial banking license.
- The two entities merged and thus IDFC FIRST Bank was created in December 2018.
- On merger the had the following issues in hand as reflected in the financials of 31st December 2018:
 - a) We had a low CASA at 8.68%. Our total deposits & borrowings were Rs. 1,29,381 crores, of which only Rs. 10,400 crores (8.04%) were retail Deposits and Rs. 1,18,981 crores (91.96%) were institutional borrowing and deposits.
 - b) As a DFI converted bank, our reported annualized NIM was 1.9% in the half year prior to the merger. Post expenses, this left little room for operating profits and PAT.
 - c) The Bank had large and concentrated exposure in infrastructure and corporate Loans.
- Over the last 4 years, the bank has addressed almost all issues pertaining to legacy infrastructure assets, liabilities (CASA is now 46%), and profitability (FY 23 PAT of 2,437 crores).
- The Bank now looks forward to sustained growth with profitability from here on.

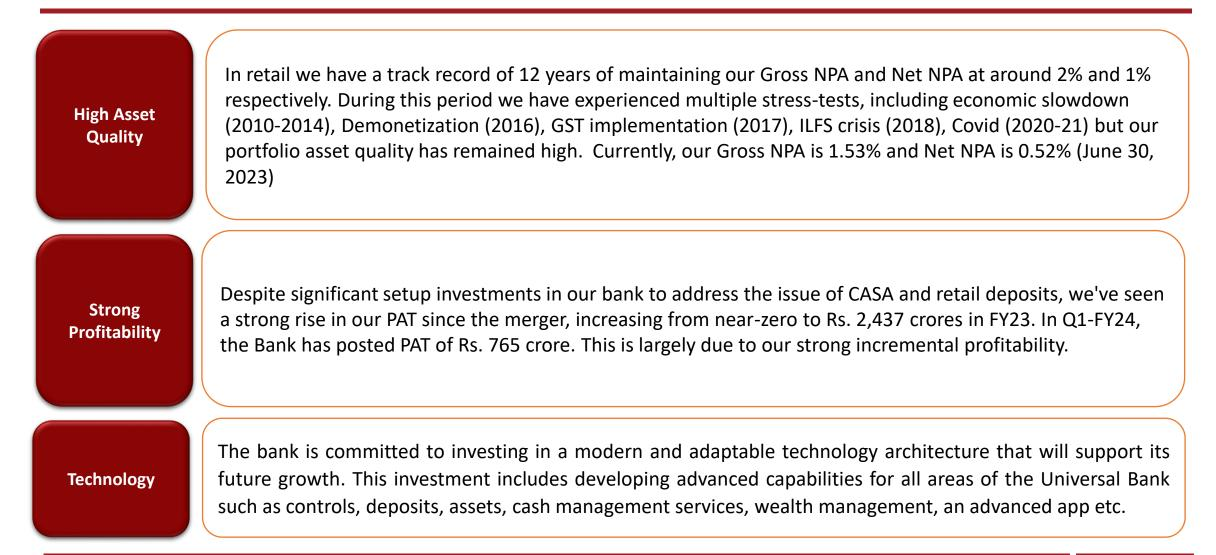


Our approach to building IDFC FIRST Bank (1/3)

Safety First	In December 2018, when our Bank merged with Capital First, both institutions were asset focused firms with no retail liabilities, hence 91% of our liabilities were institutional. To address this, we prudently slowed down the loan growth to CAGR of only 5.1% for 3 years, and instead focused on increasing our retail deposit base. This approach has been successful and retail deposits are now 77% of our customer deposits. This approach of safety first helped strengthen the Bank's liability franchise and CASA ratio.
Culture : Ethical	The Bank believes income earned unethically is not worth earning. The Bank prioritizes ethics in all its dealings and in its product design. Accordingly, it designs all products with a "Near and Dear" Test, so that the employees of the Bank serve only such products they'd want to serve to their own loved ones.
Capital	The bank is well capitalized for growth with capital adequacy (including profits) of 16.96% (June 30, 2023).

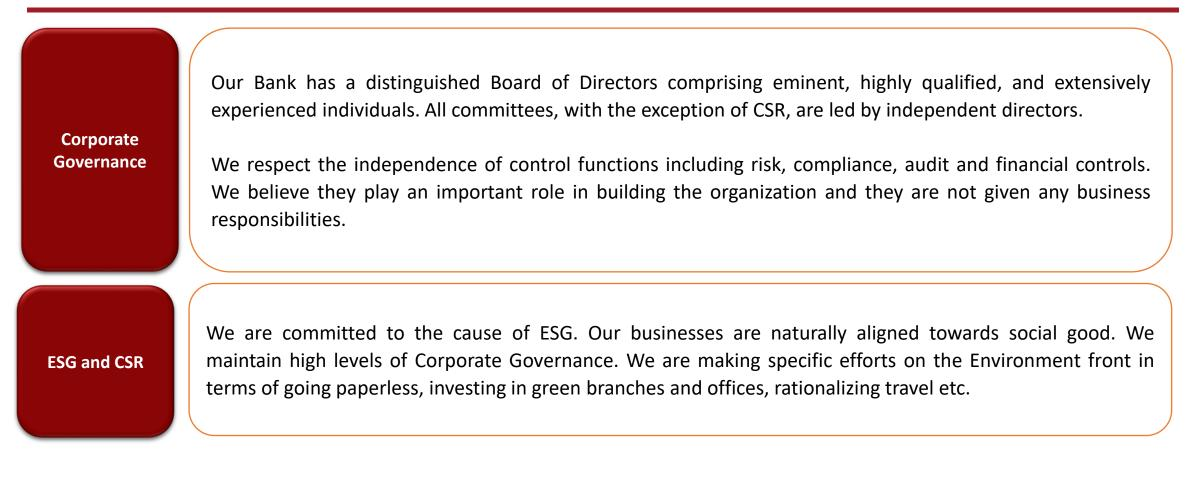


Our approach to building IDFC FIRST Bank (2/3)





Our approach to building IDFC FIRST Bank (3/3)





Section 4: Products and Services

Wide range of Fund and Non-Fund Based Products:

The Bank launched many new products and services in building a strong, sustainable, diversified deposit and asset franchise power by digital innovations



The Bank has developed a wide Product Suite of a Universal Bank



15

The Bank has a wide bouquet of products for consumers, MSMEs and Corporates

Personal Banking: For salaried & self-employed individuals, the Bank provides various products to fulfill different financial needs across urban and rural India.

Prime Home Loans



Car Loans



Personal Loans



Consumer Durable Loans







Credit Cards



Two Wheeler Loans





Gold Loans



Agri / Farmer Loans



Tractor Loans



SME Banking: The bank provides a wide range of solutions including working capital and business loans for businesses.

Loan against Property



Business Loans



Commercial Vehicle





Professional Loans



Micro Business Loans

Business Banking





Working Capital Loans



Trade Finance, Forex & **CMS Solutions**



Term Loans





IDFC FIRST Bank

The Bank has a wide range of Current and Savings Account Offerings



FIRST Booster Current Account



Other Current Account Products



Savings Account Products



NRI Banking Products

- Targeted for SMEs and Entrepreneurs
- Auto Sweep funds into a FD above 2 lacs balance in the current account
- No pre-mature breakage penalty for breakage of FDs
- Nil average monthly balance requirement;
- Free VISA Platinum Debit Card with unlimited ATM transactions at IDFC FIRST Bank ATM; Free UPI QR and bulk payment; Complimentary doorstep banking; Zero transaction charges through NEFT/RTGS/IMPS
- Merchant Multiplier account with specific proposition for merchants,
- Startup Current Account for new age startups,
- TASC Institutional Account for specific needs of Trusts, Associations, Societies, Clubs, Educational Institutions, Hospitals
- World Business Accounts for the corporates with domestic & internal trades etc,
- Agri Multiplier Account for needs of Agri-based commodity traders
- Savings accounts with attractive interest rates, health benefits, doorstep banking, higher insurance limits
- Zero charges for 28 services in its savings account customers with minimum balances as low as Rs. 10,000
- Savings account propositions for Senior Citizens, Entrepreneurs, Defence Officials, Corporate Salary account holders
- Rupee denominated NRE accounts, NRO Accounts to its NRI customers; Seafarer Accounts for Marine Professionals with ease of use and contemporary banking app
- Fixed deposit offerings to its NRI customers like NRE & NRO Deposits, FCNR Deposits and Max Returns FD (INR)



IDFC FIRST

Our Digital Initiatives

Significant traction on electronic platforms











UPI Transactions: Growth of ~104% over the last year and by ~15% over the last quarter



- **IDFC FIRST Bank has been** chosen as one of the first 8 Bank to conduct pilot of **Central Bank Digital Current (CBDC).**
- The Bank has already recorded • many Retail & Wholesale transactions through **CBDC**.



14.1 mn+ **FASTag issued since** launch



Credit Card Spends: Growth of 72% YoY

1.7 mn+ Credit cards issued since launch in January 2021

POS Transactions (FY23): (Vol): 62% growth YoY (Value): 49% growth YoY



18

•

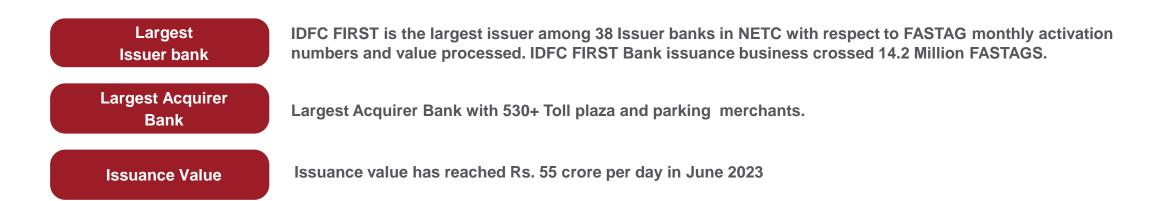
IDFC FIRST Bank







India's FIRST FASTAG with Triple Benefits – Toll, Fuel and Parking



IDFC FIRST Bank Credit Card customers can now link their card with IDFC FIRST FASTAG and enjoy seamless auto recharge





Wealth Management AUM up 58% YoY to Rs. 10,679 crores

- **Assisted Transactions**: Digitally assisted transaction execution for Mutual Funds
- 2 Investment Dashboard: Assets managed by RM, including Product & Asset-Class split
- **3 Held-away Portfolio -** to track client's non-IDFC First portfolio along with in-house portfolio
- 4 Actionable insights: FD/SIP maturity, customer cash-flows, birthday reminders, asset allocation, sectoral exposure
- 5 **Portfolio Analytics**: Customer portfolio drill down with Asset-class wise holdings & Capital Gain Reports
 - Investment Ideas: Risk adjusted curated portfolios, product discovery via collections & filters
 - **Goal Based Investing:** Goal creation, implementation and progress tracking
- 8 **Detailed Product Information**: scheme performance, risk profile suitability & minimum investment details



Investment Workbench can now be accessed by RMs over the internet from their bank supported devices



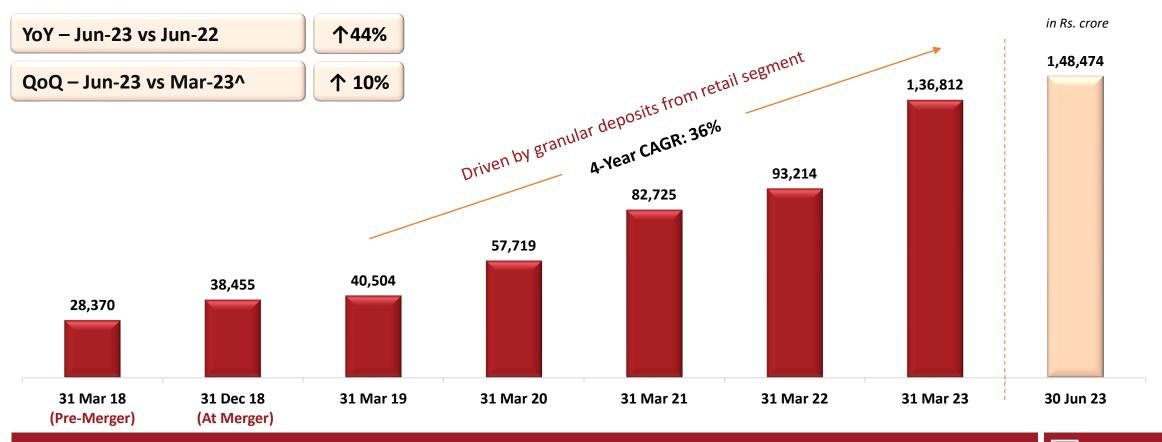
Section 5: Deposits and Borrowings

- a. CASA Deposits
- **b.** Customer Deposits
- c. Total Customer Deposits
- d. Summary of Deposits and Borrowings
- e. Legacy High-Cost Borrowings



Deposits: Strong growth in Total Customer Deposits

- Total Customer Deposits (Retail Deposits + Wholesale Deposits) has grown strongly by 4 Year CAGR (Mar-19 to Mar-23) of 36%.
- The Bank has 824 branches as of June 30, 2023.



^ Excluding the outflow of Rs. 2,131 crore from one large government banking current account (as already called out in Q4-FY23 results)

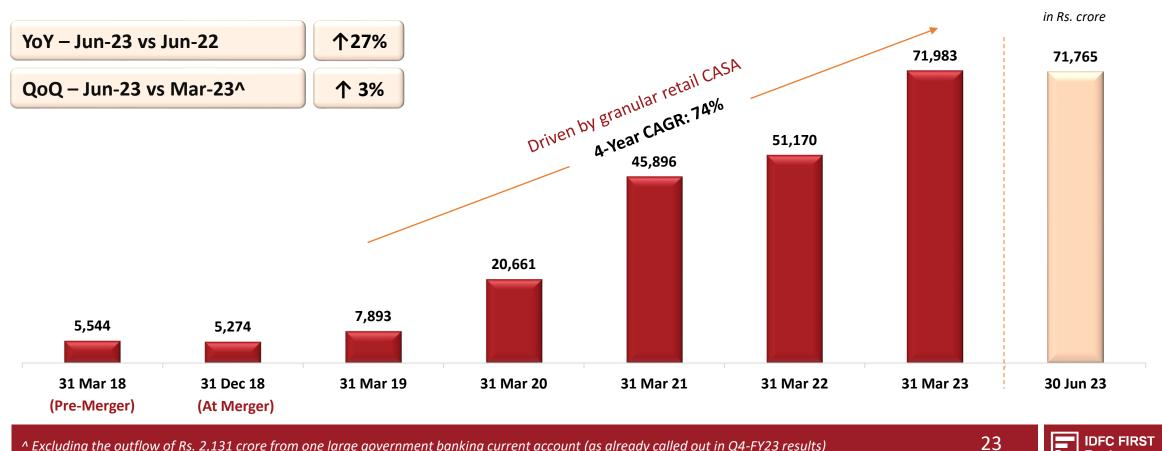
IDFC FIRST Bank

22

a. CASA Deposits

CASA Deposits - Bank has a demonstrated capability to grow CASA deposits

- In May 2021, we reduced deposit rates for balances upto Rs. 10 lacs by 300 bps from 7% to 4%. Despite this, our CASA deposit growth continues to be strong, growth of 27% YOY as of 30 June 2023.
- The Bank provides high levels of customer service and is a brand with a reputation as a clean and ethical institution, which has helped us grow our ٠ deposit base.

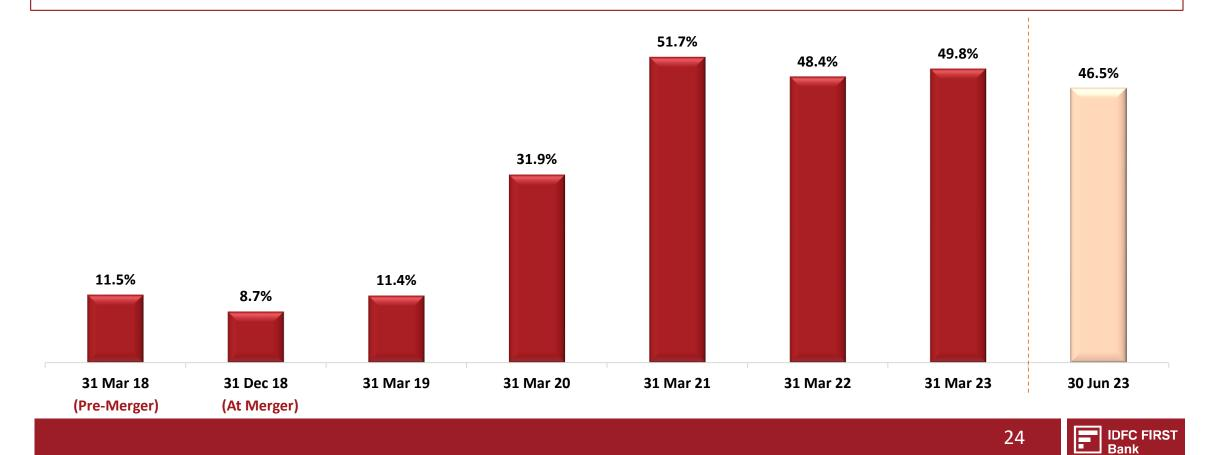


^ Excluding the outflow of Rs. 2,131 crore from one large government banking current account (as already called out in Q4-FY23 results)

IDFC Bank

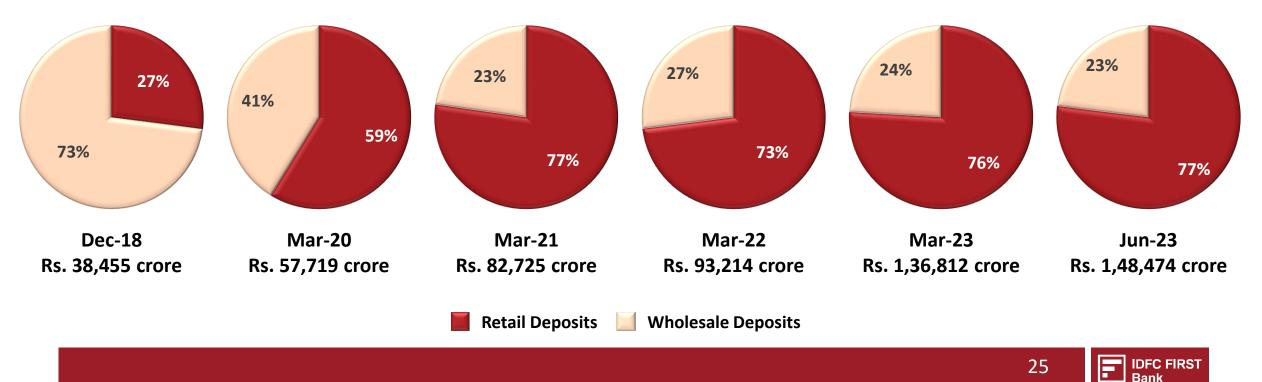
CASA Ratio at 46.5%

- CASA Ratio stood at 46.5% as of June 30, 2023, as compared to 49.8% as of March 31, 2023, as incrementally during Q1 FY 24, the Bank raised more fixed deposits than CASA deposits.
- Average Daily Balance CASA deposits for the bank grew by 30% on a yearly basis.



Bank has Diversified its liabilities base: 77% of customer deposits are now Retail

- The Bank has transformed the liability profile in 4 years from wholesale to retail, in order to diversify the deposit base.
- The Retail wholesale Deposits mix has changed from **27** : **73** in Dec-18 to **77**: **23** in Jun-23.
- Strong growth in retail deposits has significantly reduced dependency of the Bank on the wholesale deposits.
- Certificate of Deposits (short term money) has come down from Rs. 28,754 crores as of March 31, 2019 to Rs. 5,953 crores as of June 30, 2023.
- During this period, the customer deposit base grew from Rs. 40,504 crore to Rs. 1,48,474 crore.



Overall Customer Deposits

Summary of Deposits & Borrowings

Particulars (in Rs Cr)	Jun-22	Mar-23	Jun-23	YoY growth
Legacy Long Term Bonds	6,624	6,411	6,148	-7%
Legacy Infrastructure Bonds	7,958	6,915	6,901	-13%
Refinance	17,630	20,990	19,910	13%
Other Borrowings	5,315	2,976	4,297	-19%
Tier II Bonds	1,500	3,000	4,500	200%
Total Borrowings (A)	39,026	40,292	41,756	7%
CASA Deposits	56,720	71,983	71,765	27%
Term Deposits	46,148	64,829	76,709	66%
Total Customer Deposits (B)	1,02,868	1,36,812	1,48,474	44%
Certificate of Deposits (C)	10,481	7,826	5,953	-43%
Money Market Borrowings (D)	16,662	16,921	13,985	-16%
Borrowings & Deposits (A) + (B) + (C) + (D)	1,69,037	2,01,849	2,10,168	24%
CASA Ratio (%)	50.0%	49.8%	46.5%	-357
Average CASA Ratio % (On Daily Average Balance for the Quarter)	47.0%	47.7%	45.7%	-125



Bank continues to successfully run down the legacy high cost long term borrowings

	Bala	ince					
In Rs. Cr	As on Jun-22	As on Jun-23	FY24	FY25	FY26	Beyond FY26	Rol (%)
Infrastructure Bonds	7,958	6,901	918	5,140	843	0	8.91%
Long Term Legacy Bonds	6,624	6,149	1,310	1,226	3,611	0	9.11%
Other Bonds	2,956	1,146	383	124	306	334	8.96%
Refinance	4,869	1,860	930	930	0	0	8.25%
Total	22,406	16,055	3,541	7,420	4,760	334	8.91%

• Because we have a DFI background, the legacy borrowings are costing the bank 8.91%.

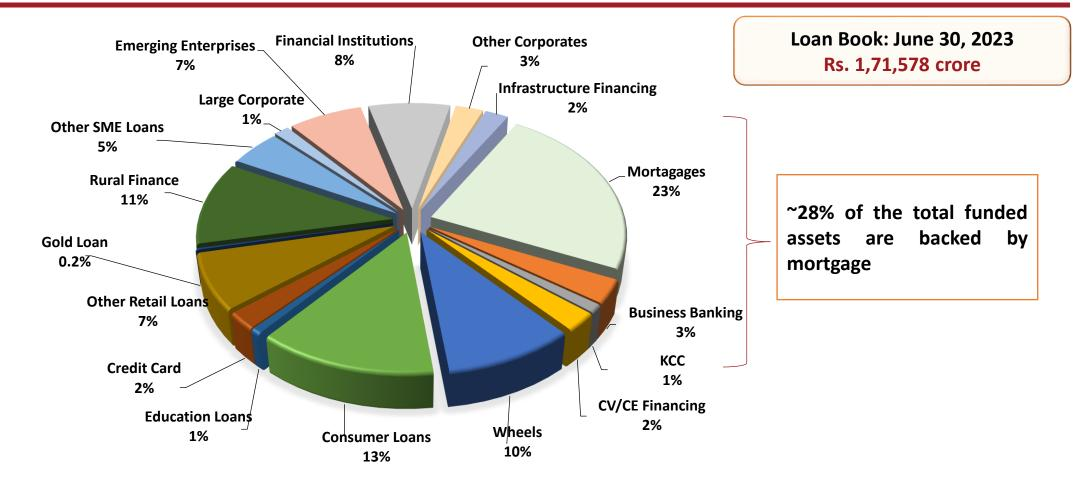
 To simulate, if the Bank had replaced all high-cost legacy borrowings with the current cost of funds, the return on equity (annualized) for Q1-FY24 would be higher by ~100 bps.

Section 6: Loans & Advances

Bank has a well diversified Credit Portfolio



The Bank has diversified its loan book across more than 20 business lines

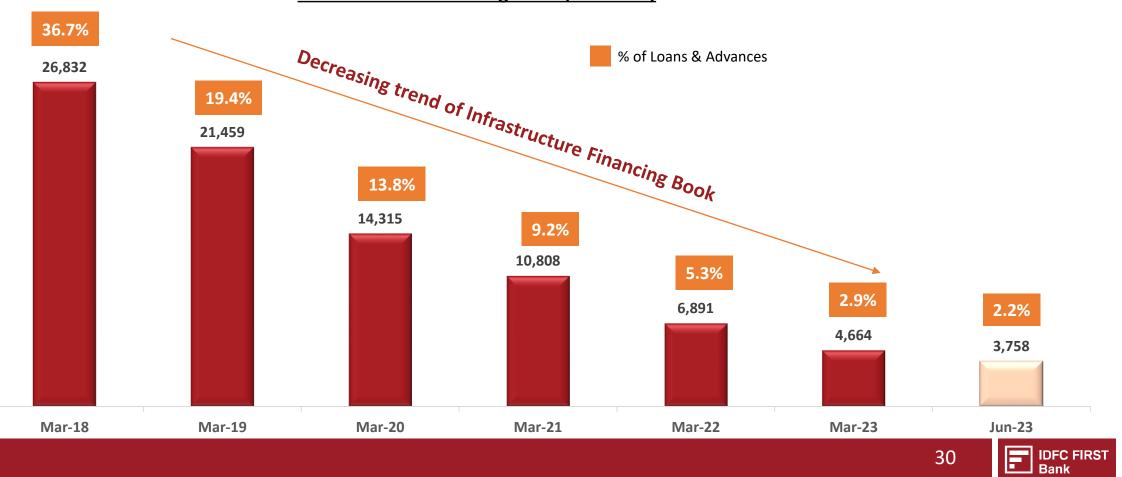


- Other SME Loans consists of Loans to small business owners and entrepreneurs through products like business installment loans, micro business loans, trade advance etc with most loans < Rs. 5 crore.
- Loans & Advances are net of IBPC and include advances & credit substututes; Consumer Loans include personal loans, education loan, consumer durable loan and cross sell.
- Other Retail Loans include digital lending, revolving credit, retail portfolio buyout etc.

29 IDFC FIRST Bank

Bank has brought down the legacy Infrastructure Project financing Book

In the last 5 years, the Infrastructure financing book as % of overall Loans & Advances has come down from 36.7% to 2.2% as of June 30, 2023



Infrastructure Financing Book (Rs. Crore)

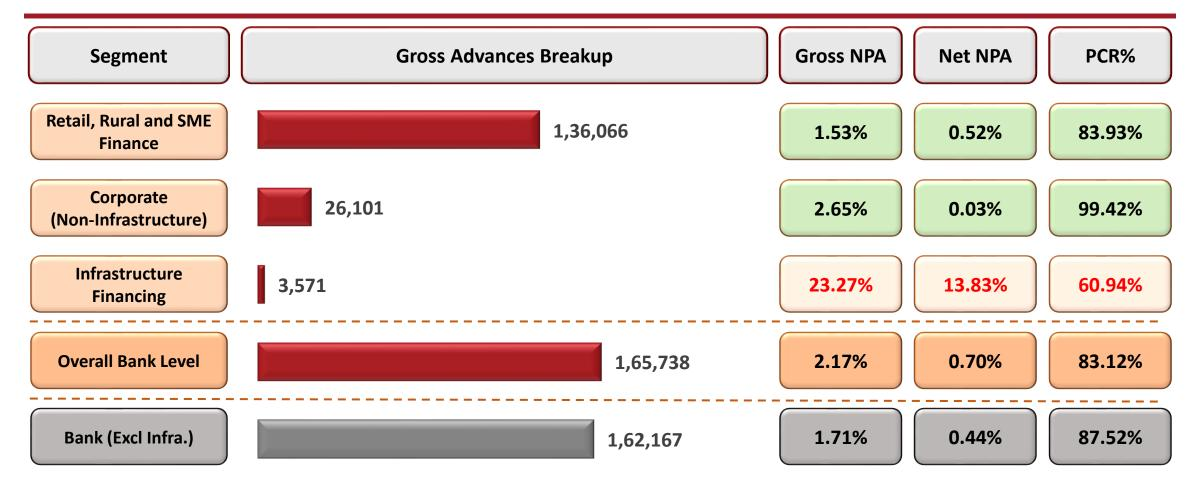
Section 7: Risk Management & Asset Quality

a. Break-down of NPA across Business Segments

b.	Retail, Rural & SME	i) Risk Management Funnel		
	Finance	ii) Underwriting Processes		
		iii) Trend of Bounce rates		
		iv) Trend of collection efficiency		
		v) SMA (1+2)		
		vi) Trend of NPA Ratios		
		vii) Product wise NPA Ratios as of 31 March 2023		
с.	Wholesale Banking	i) Underwriting process		
		ii) Risk Management		
d.	Provision Coverage Ratio			
e.	Net Stressed Assets			

Break- down of asset quality by business components.

Retail has least Gross NPA and Net NPA for over a decade



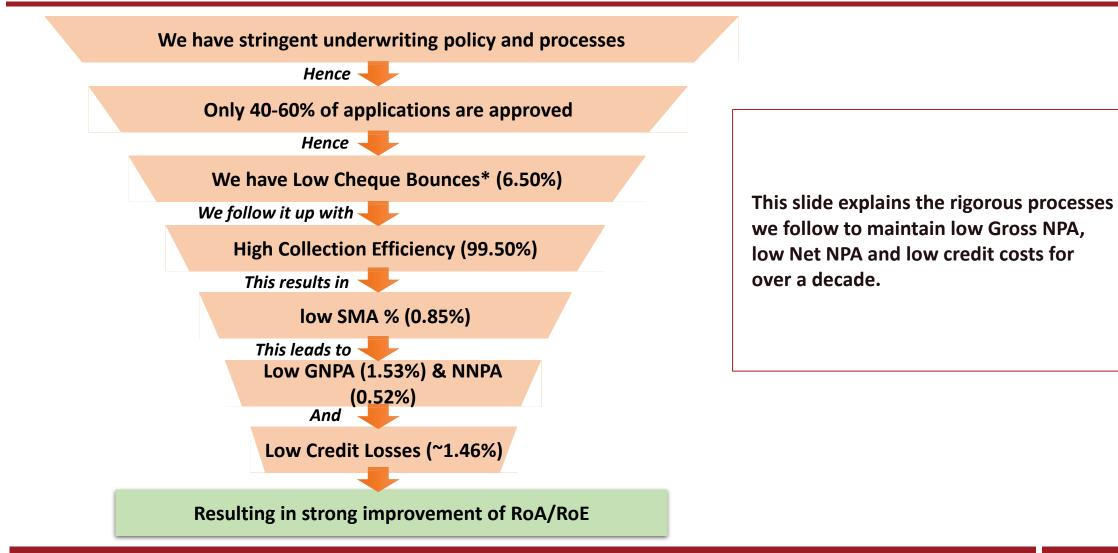
The significant and growing part of the book, i.e. the Retail, Rural and SME business financing business has low NPA levels because of high-quality underwriting, credit bureaus, technology, cash-flow based lending capabilities. Asset Quality in the Corporate Book too is strong with adequate PCR of 99.42%.

We expect infrastructure book to wind down in due course, hence the Bank level NPA excluding Infrastructure at 1.71% and 0.44% is relevant point to note.



IDFC FIRST Bank

Risk Management Funnel for Retail, Rural & SME Loans





Bank has utilized the new Indian digital Ecosystem for better controls in lending

Stage of Loan Processing	Earlier	New Ecosystem	Now	Benefit
күс	 Physical - copies of Passport, Ration Card, etc. 	Identity is Biometric	• Biometric KYC - eKYC, cKYC, Aadhaar OTP based KYC	High Quality Identity check
Risk Scorecards	 Regression and Judgement based models 	AI / ML	 Advanced Scorecards based on Logistic Regression and Machine Learning algorithms 	Better Risk management
Bureau	 Low seasoning of Bureau Lesser records (300m) Low awareness of credit bureau 	Bureau is evolved	 High seasoning, better data quality More records (600m) High awareness and sensitivity among customers 	Reduced credit risk
Fraud Control	 Static Photo test Traditional eyeballing method for Frauds No Fraud database, Scorecard 	Advanced real time fraud check mechanism	 Live Facial recognition technology, latitude-longitude marker Automated identification of fraudulent transactions Availability of Fraud Database and Scorecards 	Better fraud management
Cash Flow and Financial Analysis	 Physical copies of financials, bank statements, salary slips, Income Tax Returns No alternative data sources Manual calculation of financial ratios basis photocopied document 	Bank statements, GST records are electronic	 Digitized .pdf bank statement, salary slips, tax returns Digitized alternate data sources like GST, Telecom, etc. Automated calculation of financial ratios and cash flow analysis 	More accurate cash flow analysis
Repayment Mandate	• PDCs/ SI/ NACH for repayment	NACH is electronic	Electronic mandate through- NACH	Better collections
Collections	• Tele-calling, field collections	UPI, BOT	 Collection through sending UPI link, calling using bots to customer 	Frictionless, lesser use of tele-calling
Monitoring	• Batch Mode, once a month	Analytics is real time	 Real time monitoring of portfolio by various cuts 	Better quality of portfolio



The Bank has a 10 Step Stringent Underwriting Process (1/2)

1	No-Go Criteria	The Bank evaluates certain quick no-go criteria such as deduplication against existing records, bank validation and minimum credit parameter rules.
2	Credit Bureau Check	The Bank pings the Credit Bureaus to check the customer's credit behavior history, number of credit inquiries, age in bureau, limit utilization, recency of inquiries, level of unsecured debt, etc.
3	Fraud Check	The Bank uses certain file screening techniques, banking transaction checks and industry fraud databases to weed out possible fraudulent applications. The bank also uses Fraud Scorecards and real-time video-based checks to identify fraudulent applications
4	Credit Scorecard	The application is then put through scorecards which have been developed based on experience with similar cohort of customers in the past. It includes criteria such as leverage, volatility of average balances, cheque bounces in bank account, profitability ratios, liquidity ratios and study of working capital, etc.
5	Field Verification	The Bank conducts field level verifications, including residence checks, office address checks, reference verification, lifestyle checks (to see if the product / quantum of loan correlates with lifestyle profile) and business activity checks.
6	Personal Discussion	Based on inputs received, from our processes, a personal discussion is conducted with the customer which includes establishment of business credentials, understanding financials, seeking clarifications on financials, queries on banking habits, queries on the credit bureau report, clarification on banking entries if any, and understanding the requirement and end use of funds.

Note: The underwriting process mentioned above, changes depending on product to product.



IDFC FIRST Bank

The Bank has a 10 Step Stringent Underwriting Process (2/2)

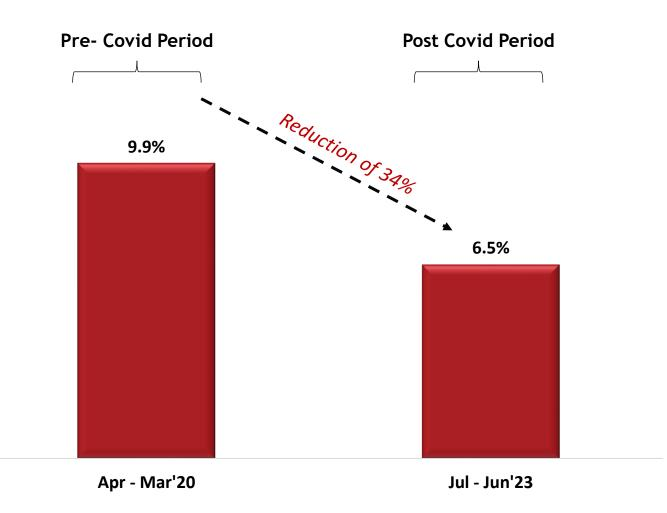
7	Industry Check	The Bank checks for further credit history and industry level exposure by doing CRILC checks and checks by external entities, where required, to study financials, access to group companies whether legal cases have been filed against the company, disqualification of directors, etc.
8	Cash Flow Analysis	The bank statement of account is analyzed for business credits, transaction velocity, average balances at different periods of the month, EMI debits, account churning, interest servicing, etc. This helps us understand the cash flow on the basis of which we calculate the permissible EMI, loan amount, etc.
9	Ratio Analysis	Detailed financial analysis is performed covering, Ratio analysis, debt to net-worth, turnover, working capital cycle, leverage, etc.
10	Title Deeds Verification	Evaluation of title deeds of the property and collateral, legality validity, enforceability etc.,

Repayment : Bank takes standing instructions to debit the bank account of the customers on a monthly basis and thus pulls the EMI from the customers naturally operated account. The cheque returns are low, but the returned cheques are subsequently followed up for collections.

Through this stringent underwriting process, the Bank rejects nearly 40% - 60% of the Loan Applications depending on the product category. For some key products, the rejection waterfalls are provided in the annexure



Cheque returns on first presentation down 34% indicating better quality of loan booked



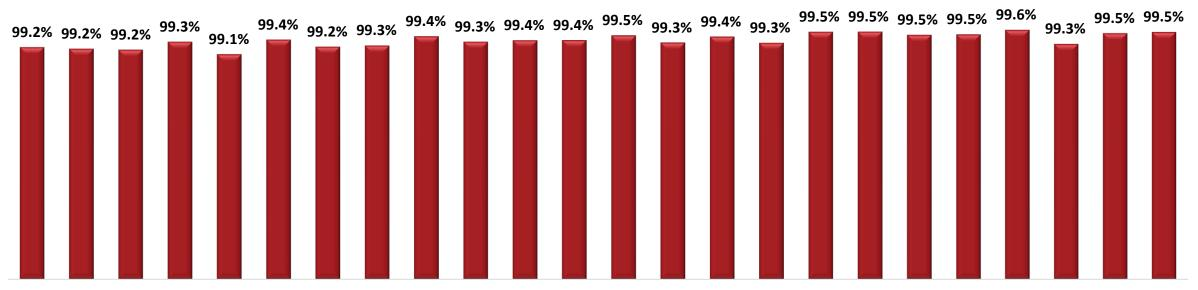
- First EMI (FEMI) Cheque presentation is a direct indicator of the Quality of Booking.
- Our FEMI cheque Bounce is 34% lesser than FY 20 bookings signifying improved Credit Quality.
- Even with 10% cheque bounce in FY 20, our delinquency was only Gross of 2% and Net of 1%
- We expect GNPA and NNPA to be better than our past records, i.e. GNPA less than 2% and NNPA less than 1% in retail, rural & SME book



Collection Efficiency maintained at more than 99% level consistently over the last 24 months

- The Current Bucket Collection % continues to be high at 99.5%
- Thus only 0.5% of the portfolio moves to 0-30 bucket.
- This in turn feeds into low Gross and Net NPA at the Bank

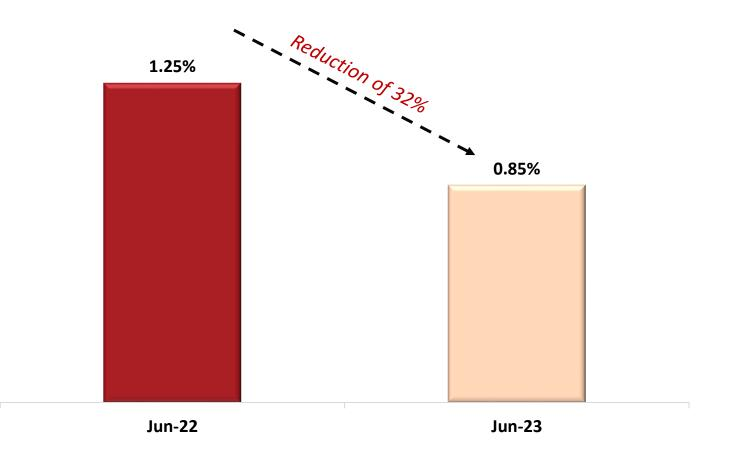
Definition: Collection Efficiency % = (Total EMI Collected for the Month)*100/ Total EMI Due for the month). Note: Total EMI collections does not include any arrear collections, or prepayment collections in these calculations



Jul-21 Aug-21 Sep-21 Oct-21 Nov-21 Dec-21 Jan-22 Feb-22 Mar-22 Apr-22 May-22 Jun-22 Jul-22 Aug-22 Sep-22 Oct-22 Nov-22 Dec-22 Jan-23 Feb-23 Mar-23 Apr-23 May-23 Jun-23



Bank has low SMA - (SMA1 + SMA 2) at 0.85%

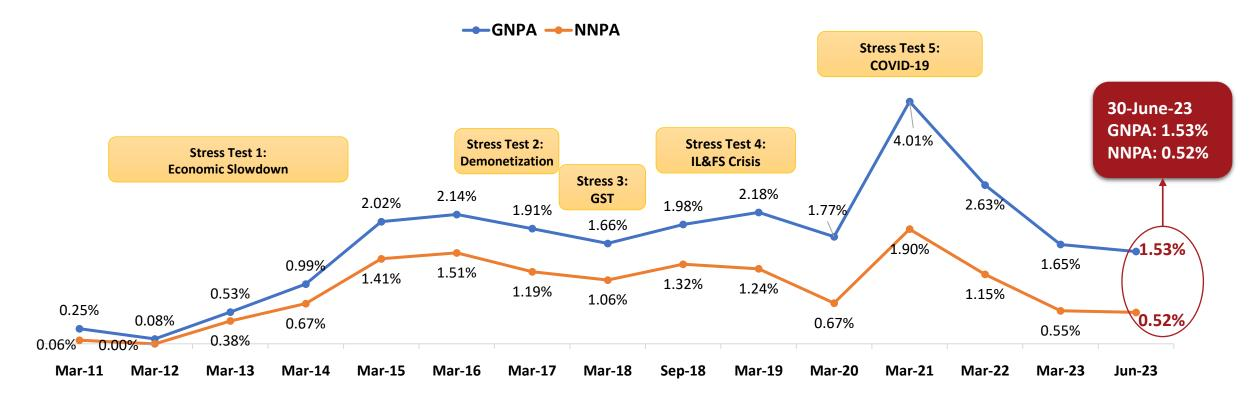


- SMA 1 is the overdue portfolio in Bucket 31-60 days, and SMA 2 is the overdue portfolio in 61-90 days.
- SMA 1 (31-60 days overdue) and SMA 2 (61-90 days overdue), put together are around 0.85% of the Book in Retail, Rural & SME segment.
- Based on this, we expect a lower level of NPA formation in future.



Bank has maintained High Retail asset quality GNPA of ~2% and NNPA ~1% for a decade.

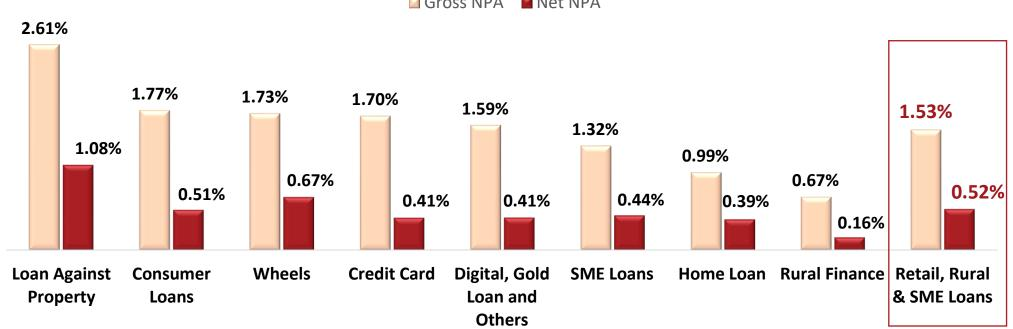
- In this segment, asset quality maintained through Economic slowdown, demonetization, GST, ILFS Crisis.
- In Retail, Rural & SME Finance portfolio, GNPA and NNPA have come down to 1.53% and 0.52% respectively





Key Product wise NPA detail as of June 30, 2023

Here we share the Gross and Net NPA of individual products in Retail, Rural & SME Loan book. Most of the products have GNPA ratio at less than 2% and NNPA ratio at less than 1% as a result of stringent underwriting and risk management funnel described earlier.



Gross NPA Net NPA

41

Stringent Underwriting Process in Wholesale Business

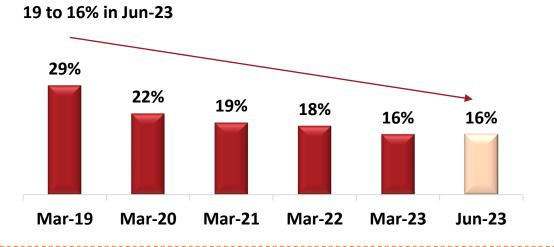
1	Customer Selection	 All New-To-Bank potential borrowers (incl. promoter/ directors) are checked including CIBIL, Suit filed, CFR, CRILC, etc. Further, bank has also defined minimum internal rating thresholds for onboarding any borrower, which acts as a guiding factor for loan originations.
2	Due Diligence with focus on Cash Flows	 The Bank follows a conservative underwriting approach wherein primary assessment of debt servicing ability is based on underlying cash flows of the borrower. The Bank conducts detailed due diligence of the borrower including objective financial assessment, assessment of borrower's business profile, industry, ownership & management, key risks and customer's past track record, which in turn helps determining the Bank's appetite for the exposure.
3	Smell Check	 As part of underwriting process market feedback is obtained from borrower's peers, customers, suppliers, external rating agencies, banks, etc.
4	Granular Exposure	Focusing on granular small to medium ticket size credit exposures
5	Risk based approvals	 The Bank follows a 'risk-based' approach for credit sanctions wherein higher risk exposures (basis internal rating, quantum and tenure) require approval from higher approval authority.

Note: The underwriting process mentioned above, may change depending on product to product.

42

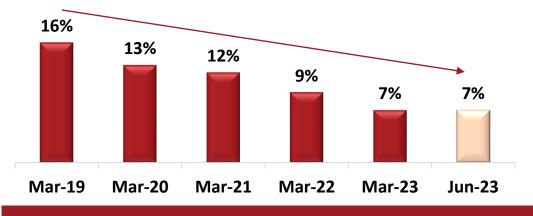
IDFC FIRST Bank

Bank has reduced concentration risk in Wholesale lending

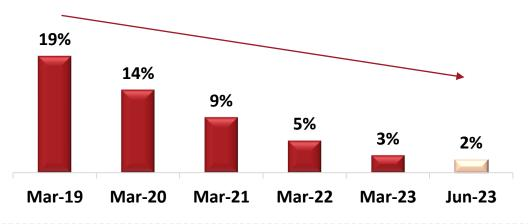


The Bank has reduced its corporate (non-infra) book from 29% in Mar-

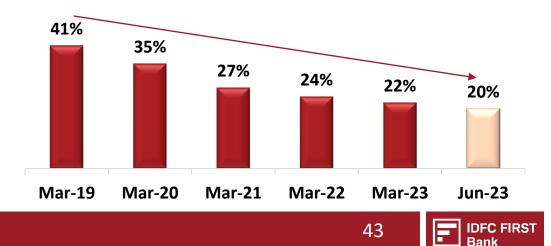
Also, the exposure to top 20 single borrowers reduced from 16% in Mar-19 to 7% in Jun-23



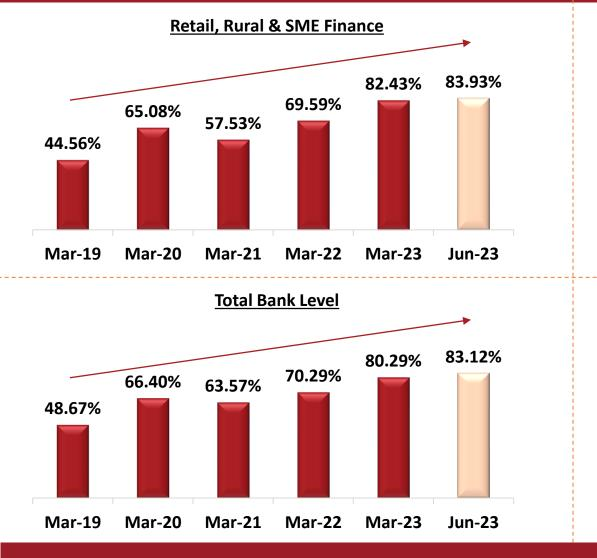
Similarly, the Bank has reduced its infrastructure financing portfolio from 19% in Mar-19 to 2% in Jun-23

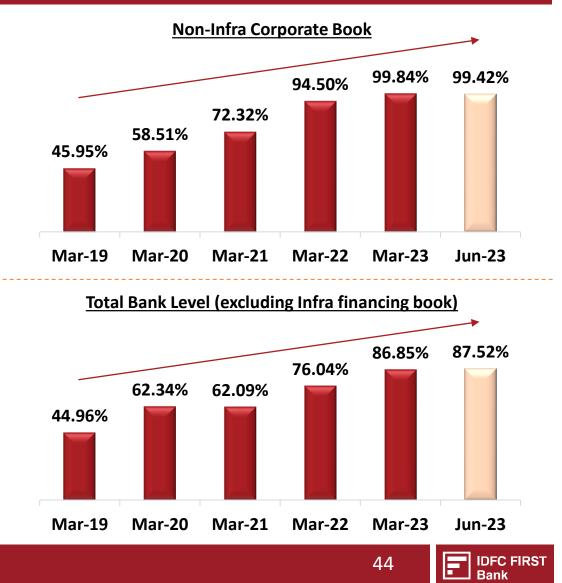


Further, the exposure to top 5 industries also reduced from 41% Mar-19 to 21% in Jun-23 which has further strengthened the balance sheet.



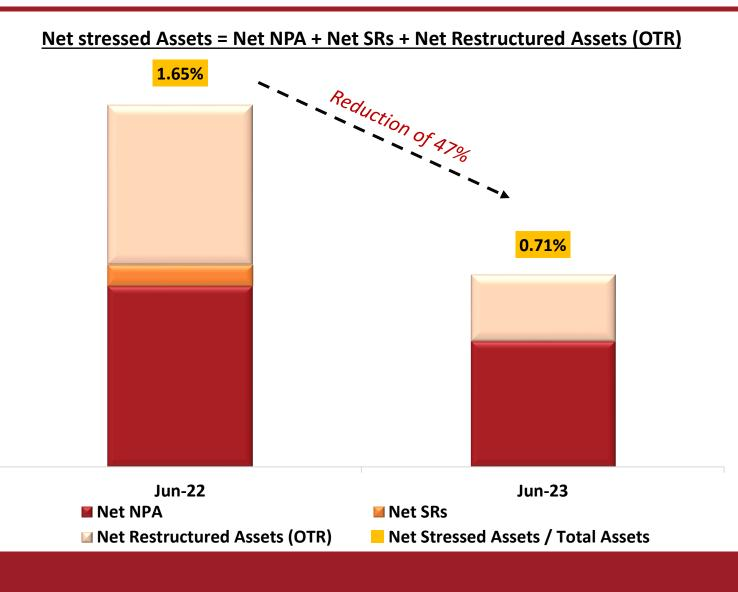
Provision Coverage Ratio increased to 83.12% for the Bank





Note: Provision Coverage Ratio as shown above are including technical write-offs

Net Stressed Assets reduced significantly to only 0.7% of total Assets



 The Bank has reduced the net stressed assets, both in absolute value and as % of the total assets. This indicates lower NPA levels going forward.

- The restructured pool of the Bank has reduced by ~54% in Since June 30, 2022
- Restructured Book is 0.47% of the total funded assets as of June 30, 2023

45

IDFC FIRST Bank

Section 8: Profitability & Capital

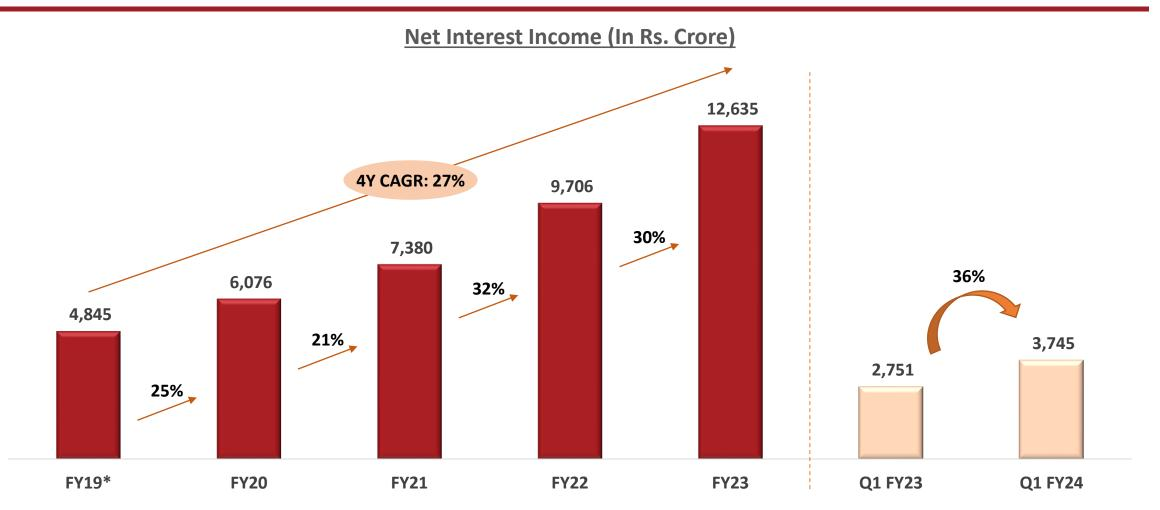
a. Net Interest Income

b. Fee and Other Income

- c. Composition of Fee and Other Income
- d. Trend of Core Operating Profit
- e. Trend of Profitability and Return Ratios
- f. Financial Statements
- g. Capital Adequacy



36% YoY growth in Net Interest Income during Q1 FY24



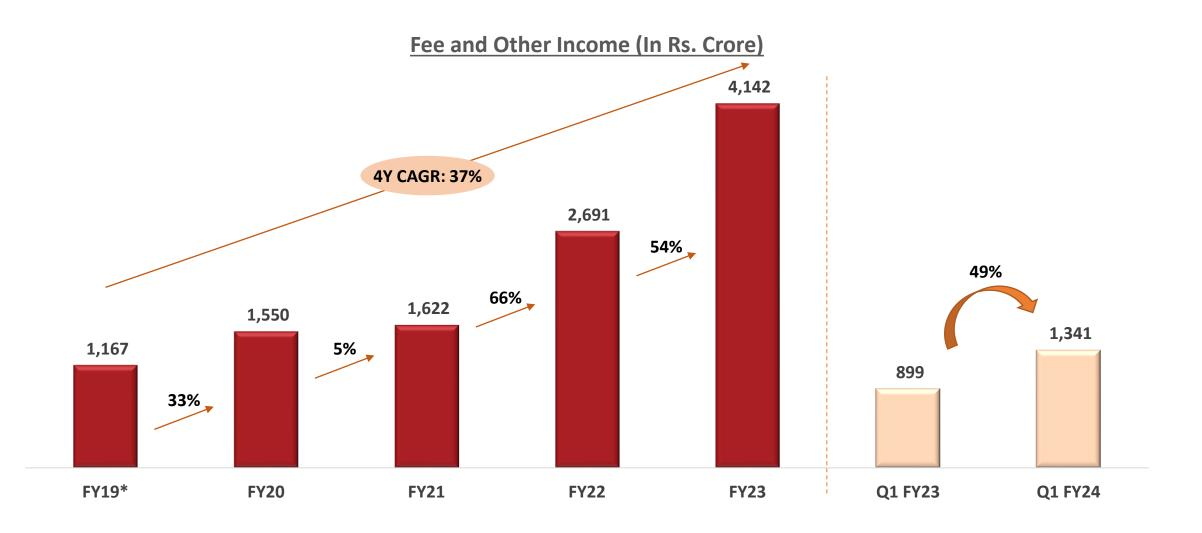
Net Interest Margin for Q1-FY24 was 6.33% as compared to 5.77% in Q1-FY23 and 6.41% in Q4-FY23



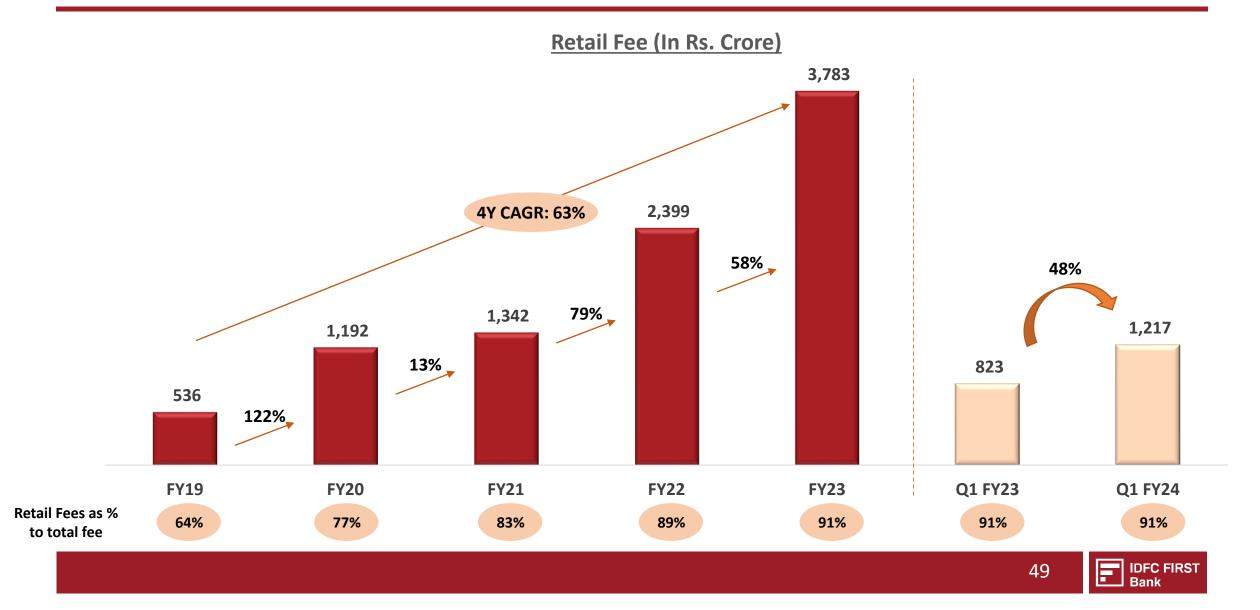
IDFC FIRST Bank

48

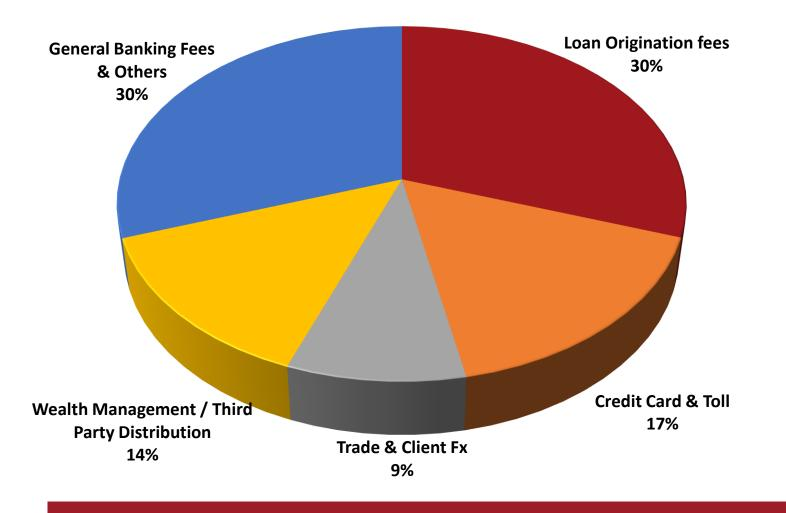
49% YoY growth in Fee & Other Income during Q1 FY24



48% YoY growth in Retail Fee during Q1 FY24



Breakup of Fee & Other Income – Q1-FY24

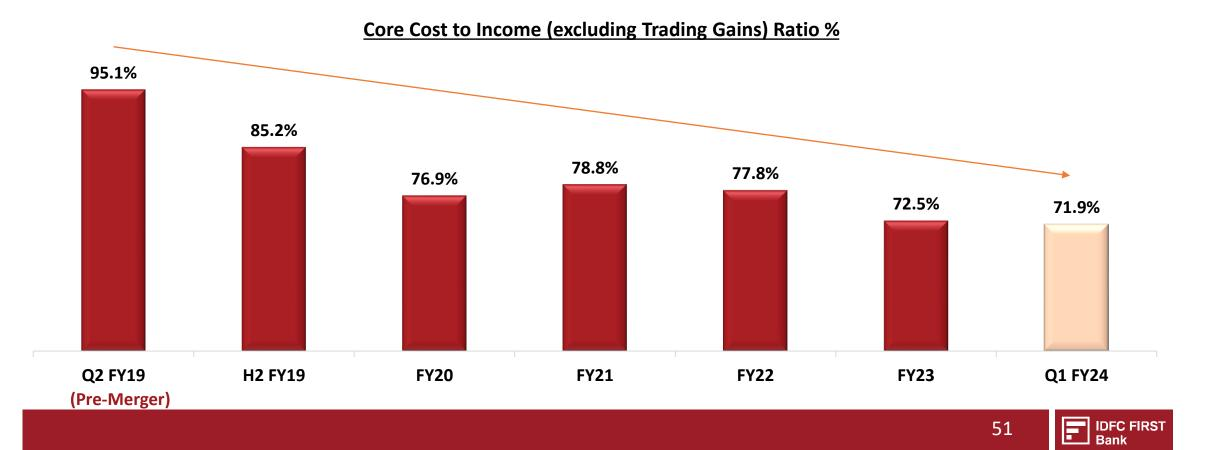


- The Bank has launched and scaled up many fee-based products in the last 4 years.
- Many of these products are in the early stage of their lifecycle and have the potential to grow significantly going forward.
- **91%** of the fee income & other income is from retail banking operations which is granular and sustainable.



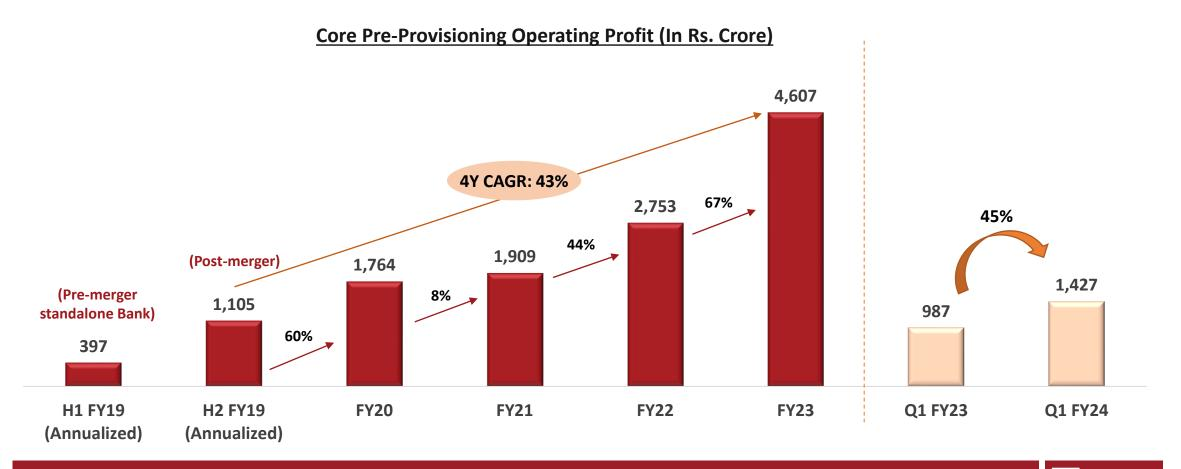
Bank has reduced Cost to Income ratio from 95% to 72% in 4 years

- During the last three years the bank had to make significant investments in building liabilities and credit card franchise
- Despite this, the cost income ratio has come down from 95% to 72% because of the strong incremental unit economics at the bank which is allowing the bank to make the investments to build the Bank.
- Cost to income will further come down with scale



45% YoY growth in Core Operating Profit (excluding trading gains) during Q1 FY24

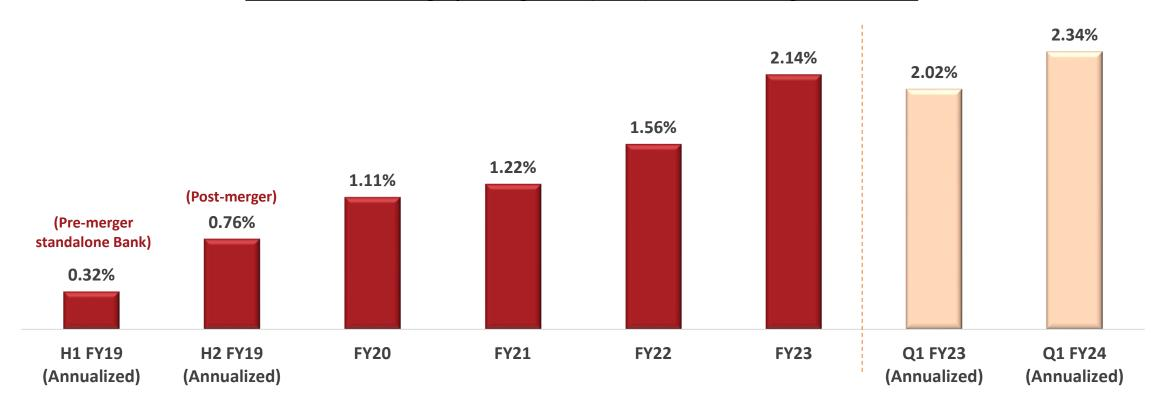
The core operating profit (excluding trading gains) increased by 45% against the overall loan book growth of 25%. This demonstrates the power of incremental profitability of the core business model.



52

Improving Operating Profit as % of total assets

Core Pre-Provisioning Operating Profit (PPOP) as a % of Average Total Assets

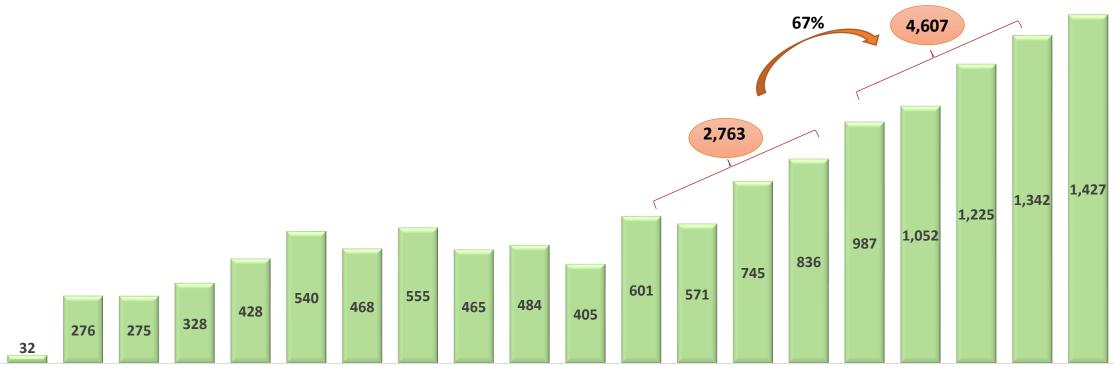


• The bank has improved the core pre-provisioning operating profit despite investment in growing the bank. This was made possible as the retail lending business is profitable with more than 20% incremental ROE.



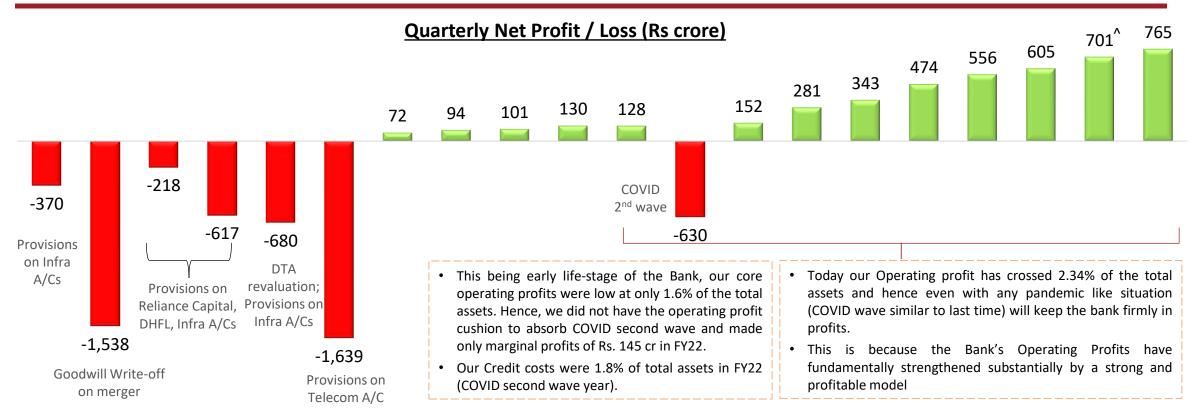
Consistent growth in crore operating profits every quarter

Quarterly Core Pre-Provisioning Operating Profit (excluding the trading gains) in Rs crore



Q2 FY19 Q3 FY19 Q4 FY19 Q1 FY20 Q2 FY20 Q3 FY20 Q4 FY20 Q1 FY21 Q2 FY21 Q3 FY21 Q4 FY21 Q1 FY22 Q2 FY22 Q3 FY22 Q4 FY22 Q1 FY23 Q2 FY23 Q3 FY23 Q4 FY23 Q1 FY24 Q1 FY24

Bank has turned profitable on sustained basis based on strong Operating Profits and low credit costs



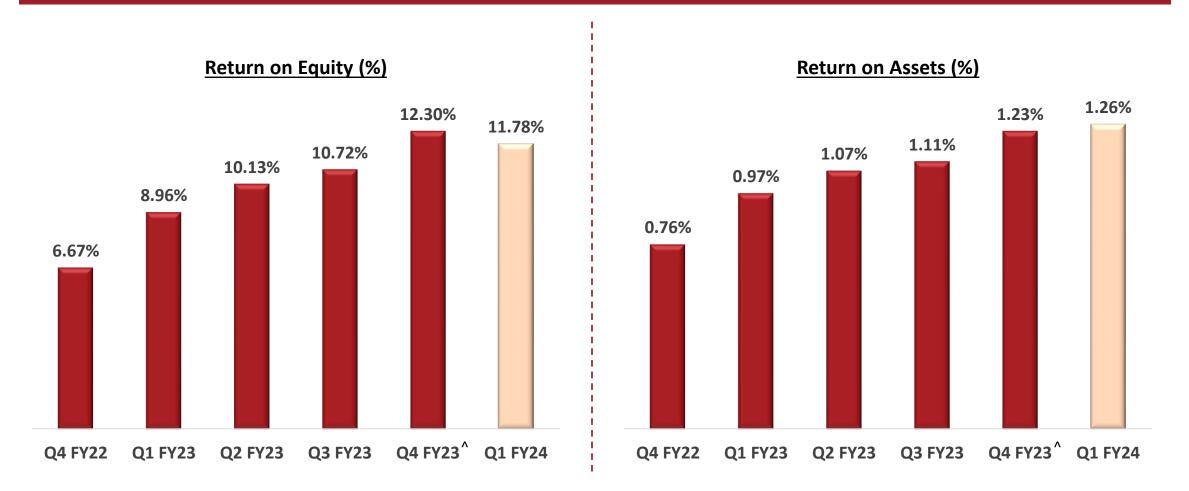
Q2FY19 Q3FY19 Q4FY19 Q1FY20 Q2FY20 Q3FY20 Q4FY20 Q1FY21 Q2FY21 Q3FY21 Q4FY21 Q1FY22 Q2FY22 Q3FY22 Q4FY22 Q1FY23 Q2FY23 Q3FY23 Q4FY23 Q1FY24

^ The Bank reported net profit of **Rs. 803 crore for Q4 FY23**. The Bank has already called out in Q4-FY23 that the net profit of Q4-FY23 was **Rs. 701** crore adjusted for the one time items in the P&L.



IDFC FIRST Bank

Consistent improvement in ROA and ROE



ROE for Q1 FY24 impacted by ~60bps on account of equity capital raised of Rs. 2,196 crore during last week of March 2023.

RoA(%) and RoE(%) are quarterly annualized, ^ Normalised return, adjusted for one-time items.



Quarterly Income Statement

In Rs. Crore	Q1 FY23	Q4 FY23	Q1 FY24	Growth (%) YoY
Interest Income	4,922	6,424	6,868	40%
Interest Expense	2,171	2,828	3,123	44%
Net Interest Income	2,751	3,597	3,745	36%
Fee & Other Income	899	1,181	1,341	49%
Trading Gain	-44	216	73	-268%
Operating Income	3,607	4,994	5,159	43%
Operating Income (Excl Trading Gain)	3,650	4,778	5,086	39%
Operating Expense	2,663	3,436	3,659	37%
Operating Profit (PPOP)	944	1,559	1,500	59%
Operating Profit (Ex. Trading gain)	987	1,342	1,427	45%
Provisions	308	482	476	55%
Profit Before Tax	636	1,076	1,024	61%
Тах	162	274	259	60%
Profit After Tax	474	803	765	61%



Balance Sheet

In Rs. Crore	Jun-22	Mar-23	Jun-23	Growth (%) (YoY)
Shareholders' Funds	21,485	25,721	26,531	23%
Deposits	1,13,349	1,44,637	1,54,427	36%
- CASA Deposits	56,720	71,983	71,765	27%
- Term Deposits	56,629	72,655	82,662	46%
Borrowings	55,688	57,212	55,741	0%
Other liabilities and provisions	10,044	12,371	12,251	22%
Total Liabilities	2,00,565	2,39,942	2,48,950	24%
Cash and Balances with Banks and RBI	10,761	13,898	13,207	23%
Net Retail and Wholesale Loans & Advances*	1,32,555	1,56,371	1,67,374	26%
Investments	47,095	57,809	55,269	19%
Fixed Assets	1,456	2,090	2,285	57%
Other Assets	8,698	9,773	9,815	13%
Total Assets	2,00,565	2,39,942	2,48,950	24%

*includes credit investments (Non-Convertible Debentures, RIDF, PTC, SRs and Loan Converted into Equity)



Capital Adequacy Ratio is strong at 16.96% as on June 30, 2023

In Rs. Crore	Jun-22	Mar-23	Jun-23
Common Equity	20,821	24,816	25,630
Tier 2 Capital Funds	2,618	4,585	6,105
Total Capital Funds	23,439	29,401	31,736
Total Risk Weighted Assets	1,48,600	1,74,762	1,87,133
CET-1 Ratio (%)	14.01%	14.20%	13.70%
Total CRAR (%)	15.77%	16.82%	16.96%


- The Bank is well capitalized for growth in future.
- The Operational Risk is re-assessed at the beginning of every year, which impacted CET-1 ratio by ~44bps

IDFC FIRST Bank

Section 9: Credit Rating



Bank's Long Term Credit Rating has been recently upgraded by CRISIL and ICRA



61

Section 10: Board of Directors



Board of Directors: MD & CEO Profile



Vaidyanathan aspires to create "a world-class bank Indian Bank which offers high-quality affordable and ethical banking for India".

He left a Board level position at ICICI group in 2010 and acquired stakes in of a small listed, loss making, real-estate financing NBFC with market cap of Rs. 780 crores (\$140m) with the idea of converting it to a Bank. He did so through a leveraged buyout which was funded by personal borrowing Rs. 78 crore (\$14m), which he raised by pledging the purchased stock and his home as collateral.

He then changed the business model to financing micro and small entrepreneurs by use of technology with ticket sizes of \$100-\$100K, demonstrated the proof of concept to investors and raised fresh PE backed equity of Rs. 810 crores. He renamed the company Capital First and became its Chairman and CEO.

He turned the company around from losses of Rs. 30 crores (\$5m, 2010) to profit of Rs. 358 crore (\$ 50m, 2018). The share price of Capital First rose from Rs. 122 (2012) to Rs. 850 (2018) and the market cap increased >10 times from Rs. 780 crores (\$120 m, 2010) to Rs. 8200 crores (\$1.2 b, 2018). Per stock exchange filings, he bought the NBFC shares at Rs. 162 and sold part of his holdings at Rs. 688 in 2017 to close the loan availed to purchase the shares.

Capital First's retail loan grew from Rs. 94 crores (\$14m, 2010) to Rs. 29,600 crores (\$4 b, 2018) with 7 million customers. Having built Capital First to scale, he looked out for a commercial banking license to convert it to a Bank. In 2018, opportunity struck in the form of an offer for merger from IDFC Bank. He led the integration and took over as the MD and CEO of the merged bank, renamed to IDFC First Bank. Since then, he has increased retail and commercial finance book to Rs. 1,26,135 crores, increased CASA from 8.7% to 50.0%, and turned the bank into profitability.

The vision of IDFC First Bank is "To build a world class bank in India, guided by ethics, powered by technology and to be a force for social good."

Earlier, Vaidyanathan worked with Citibank from 1990-2000. He joined ICICI Group in 2000 when the retail banking business was in its inception. He took the branch network to 1411, built a large CASA book, and built retail lending including mortgages, auto loans, and credit cards of Rs. 1.35 trillion (\$30 bn) by 2009. The retail banking business he built helped transform the institution from a wholesale DFI to a retail banking institution. He joined the Board of ICICI Bank in 2006 at age 38 and became MD and CEO of ICICI Prudential Life Insurance Company at 41.

He has received many domestic and international awards notably Ernst & Young "Entrepreneur of the Year – Financial Services, India, 2022", ET Most inspiring CEO 2022, CNBC Awaaz "Entrepreneur of the Year" 2020, "Most Inspirational Leveraged Management Buyout, India 2018" by CFI Awards, London, CNBC Asia's "Most Innovative Company of the Year" 2017, "Entrepreneur of the Year" at Asia Pacific Entrepreneurship Award 2016 & 2017, "Most Promising Business Leaders of Asia" by Economic Times. in 2016, Business Today - India's Most Valuable Companies 2016 & 2015, Economic Times 500 India's Future Ready Companies 2016, Fortune India's Next 500 Companies 2016, Dun & Bradstreet India's Top 500 Companies & Corporates 2016 & 2015, "Outstanding contribution to Financial Inclusion, India, 2017" from Capital Finance, London, "Most Promising Business Leaders of Asia" 2016 by Economic Times. He is an alumnus of Birla Institute of Technology and Harvard Business School (Advanced Management Program). He has run 24 half-marathons and 8 full marathons.



IDFC FIRS Bank

Board of Directors: COO Profile



MR. Madhivanan Balakrishnan - EXECUTIVE DIRECTOR

Mr. Madhivanan Balakrishnan is the Chief Operating Officer (COO) of IDFC FIRST Bank. He is a customer focused and respected industry thought leader with a broad expertise across business development, operations, customer insights and technology. He brings a wealth of operational, technical and marketing experience across diverse industry segments such as banking, insurance, FMCG, durables and IT & ITES.

Mr. Madhivanan Balakrishnan has established a track record of building new businesses, driving sustainable growth and realizing value in diverse and dynamic market situations. He has also been involved in successful business turnarounds and delivered engaging and insightful transformation in organizations.

Prior to his role as COO at IDFC FIRST Bank, Mr. Madhivanan Balakrishnan was Chief Technology & Digital Officer (CTDO) at ICICI Bank. He has also served as a Managing Director and Global CEO of 3i Infotech Ltd., an IT product and services company with strong expertise in the ERP and BFSI segment. He was also Executive Director at ICICI Prudential Life Insurance Company.

Mr. Madhivanan Balakrishnan holds a Bachelor's degree in Chemistry from Mumbai University, and PGDM in Marketing from the Indian Institute of Management, Calcutta.



Board of Directors



MR. SANJEEB CHAUDHURI – PART-TIME NON-EXECUTIVE CHAIRPERSON (INDEPENDENT DIRECTOR)

Mr. Sanjeeb Chaudhuri is a Board member and Advisor to global organizations across Europe, the US and Asia. He has most recently been Regional Business Head for India and South Asia for Retail, Commercial and Private Banking and also Global Head of Brand and Chief Marketing Officer at Standard Chartered Bank. Prior to this, he was CEO for Retail and Commercial Banking for Citigroup, Europe, Middle East and Africa. He is an MBA in Marketing and has completed an Advanced Management Program.



MR. AASHISH KAMAT - INDEPENDENT DIRECTOR

Mr. Aashish Kamat has over 32 years of experience in the corporate world, with 24 years being in banking & financial services & 6 years in public accounting. He was the Country Head for UBS India, from 2012 until his retirement in January 2018. Prior to that he was the Regional COO/CFO for Asia Pacific at JP Morgan based out of Hong Kong. Before moving to Hong Kong, he was in New York, where is was the Global Controller for the Investment Bank (IB) at JP Morgan in New York; & at Bank of America as the Global CFO for the IB, and, Consumer and Mortgage Products. Mr. Kamat started his career with Coopers & Lybrand, a public accounting firm, in 1988 before he joined JP Morgan in 1994.

DR. (MRS.) BRINDA JAGIRDAR - INDEPENDENT DIRECTOR



Dr. (Mrs.) Brinda Jagirdar, is an independent consulting economist with specialization in areas relating to the Indian economy and financial intermediation. She is on the Governing Council of Treasury Elite, a knowledge sharing platform for finance and treasury professionals. She is a member, Banking and Finance Committee, Indian Merchants Chamber and also nominated as member, Depositor Education and Awareness (DEA) Fund Committee by the RBI. She retired as General Manager and Chief Economist, SBI, based at its Corporate Office in Mumbai. She has a brilliant academic record, with a Ph.D. in Economics from the Department of Economics, University of Mumbai, M.S. in Economics from the University of California at Davis, USA, M.A. in Economics from Gokhale Institute of Politics and Economics, Pune and B.A. in Economics from Fergusson College, Pune. She has attended an Executive Programme at the Kennedy School of Government, Harvard University, USA and a leadership programme at IIM Lucknow.



Board of Directors



MR. HEMANG RAJA - INDEPENDENT DIRECTOR

Mr. Hemang Raja, is an MBA from Abilene Christian University, Texas, with a major in finance. He has also completed an Advanced Management Programme (AMP) from Oxford University, UK. He has vast experience in the areas of Private Equity, Fund Management and Capital Markets in companies like Credit Suisse and Asia Growth Capital Advisers in India as MD and Head - India. He has served on the executive committee of the Board of the National Stock Exchange of India Limited; also served as a member of the Corporate Governance Committee of the BSE Limited.



MR. PRAVIR VOHRA - INDEPENDENT DIRECTOR

Mr. Pravir Vohra is a postgraduate in Economics from St. Stephen's College, University of Delhi & a Certified Associate of the Indian Institute of Bankers. He began his career in banking with SBI where he worked for over 23 years. He held various senior level positions in business as well as technology within the bank, both in India & abroad. The late 1990s saw Mr. Vohra as Vice President in charge of the Corporate Services group at Times Bank Ltd. In January 2000, he moved to the ICICI Bank group where he headed a number of functions like the Retail Technology Group & Technology Management Group. From 2005 till 2012 he was the President and Group CTO at ICICI Bank.



MR. S GANESH KUMAR - INDEPENDENT DIRECTOR

Mr. S Ganesh Kumar was the Executive Director of the Reserve Bank of India. He was with the Reserve Bank of India for more than three decades. His most recent responsibilities included the entire gamut of Payment and Settlement Systems, creation and development of strategic plans for the Bank and to take care of the external investments and manage the foreign exchange reserves with the central bank. Mr. Kumar is a post graduate in Management having experience in varied fields such as marketing, market research, banking, finance, law, and Information Technology.



Board of Directors



MR. AJAY SONDHI - NON-EXECUTIVE NON INDEPENDENT DIRECTOR

Mr. Ajay Sondhi, is a 2017 Fellow, Harvard Advanced Leadership Initiative, MBA - Finance from JBIMS, Mumbai University, and B.A. in Economics (Honors) from St. Stephens College, Delhi University. He is a seasoned Financial Services and Board professional with extensive Indian and global experience. Most recently he was Founder & CEO of Sentinel Advisors Pte Ltd, Singapore, a boutique business and strategy advisory firm. He was previously MD and Regional Manager for PWM at Goldman Sachs, Singapore. He has had a long career in banking, and has held several senior leadership roles in the industry in India and overseas.



DR. JAIMINI BHAGWATI - NON-EXECUTIVE NON INDEPENDENT DIRECTOR

Dr. Jaimini Bhagwati is a former IFS officer, economist and foreign policy expert. He received his PhD in Finance from Tufts University, USA. He did his Master's in Physics from St Stephen's College, Delhi and a Master's in Finance from the Massachusetts Institute of Technology, USA. He was the High Commissioner to the UK and Ambassador to the European Union, Belgium and Luxembourg. Dr. Bhagwati has served in senior positions in the Government of India, including in foreign affairs, finance and atomic energy. In his earlier role at the World Bank, he was a specialist in international bond and derivatives markets and was the RBI chair professor at ICRIER. He is currently a Distinguished Fellow at a Delhi based think-tank called the Centre for Social and Economic Progress (CSEP).



MR. VISHAL MAHADEVIA - NON-EXECUTIVE NON INDEPENDENT DIRECTOR

Mr. Vishal Mahadevia joined Warburg Pincus in 2006 and is Managing Director, Head of India and is a member of the firm's executive management group. Previously, he was a Principal at Greenbriar Equity Group, a fund focused on private equity investments in the transportation sector. Prior to that, Mr. Mahadevia worked at Three Cities Research, a New York-based PE fund, & as a consultant with McKinsey & Company. He received a B.S. in economics with a concentration in finance & B.S. in electrical engineering from the University of Pennsylvania.



Section 11: Shareholding

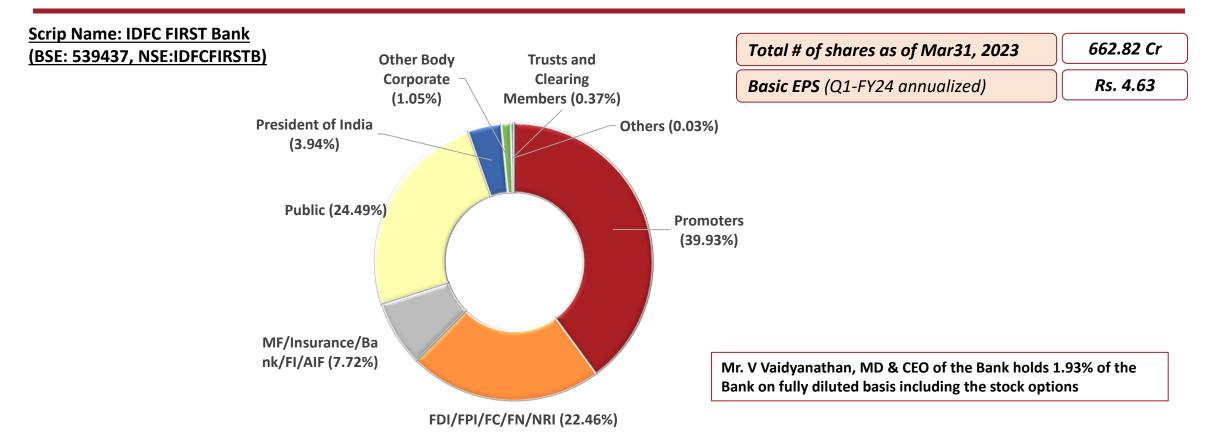


IDFC FIRST

IDFC Bank

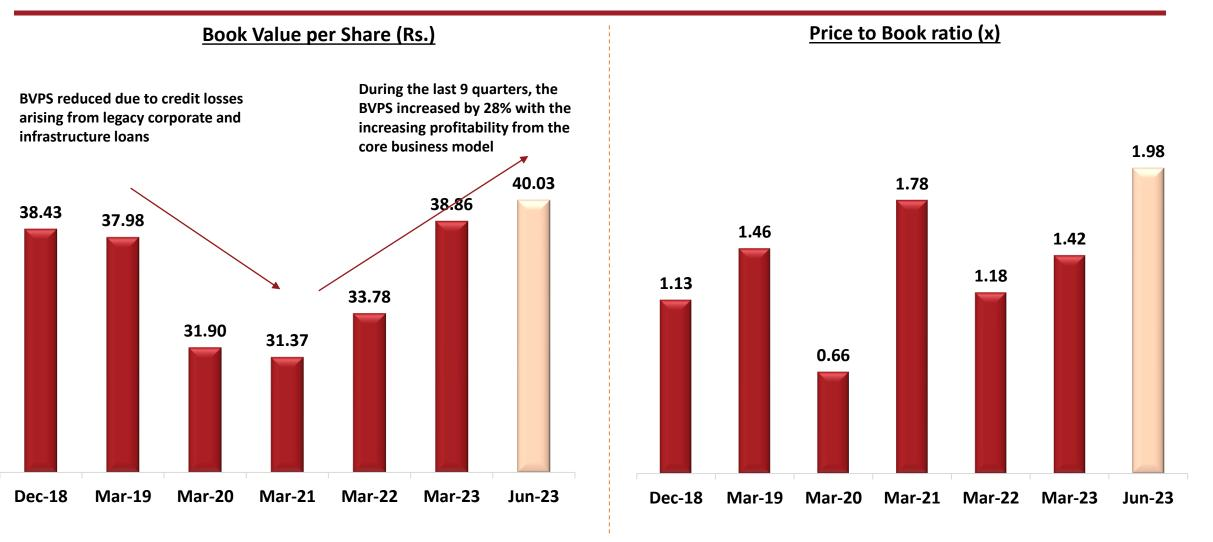
69

Shareholding Pattern as of June 30, 2023



- On July 3, 2023, the bank announced the scheme of amalgamation for merging IDFC Ltd with IDFC FIRST Bank with swap exchange of 100:155, subject to approvals from the regulatory bodies, exchanges and shareholders.
- As a result, upon completion of the merger, 264 crore shares of IDFC FIRST Bank held by IDFC Ltd will get extinguished and 248 crore new shares of IDFC FIRST Bank would be issued.

Improved Price to Book ratio



70 IDFC FIRST Bank Section 12: Progress on ESG



Our ESG Priorities Align with our Corporate Vision

Our Vision: To Build A World-Class Bank in India						
Guided by Ethics	powered by Technol FIRST Priorities (immediate a		and be a force for S	ocial Good		
 Highest standards of corporate governance, ethic and integrity Strong regulatory compliance E&S framework for project finance Responsible sales and marketing Highly engaged and active Board Systemic risk management Transparency, disclosures and stakeholder engagement Climate action and environmental footprint mapping 	 Product innovation Advanced analytics Digital-first and contemporary construction Streamlined, digitally-enabled period Data security Customer privacy 		Financial inclusion and crea Customer centricity Meritocracy, diversity, equi Responsible finance Influencing responsible cus Strong employee engagem learning and holistic wellbe Community wellbeing thro volunteering Values-led culture	ty and inclusion tomer behaviour ent with focus on eing		
	NORTH STAR Priorities (Med	ium-to-long term)				
 Achieve best-in-class ratings for our ESG approa and performance 	 Innovate and develop ESG-ce services suit 		Develop ESG-led KRAs f	for management		
Implemented through our FIRST COMPASS programme to create sustained value for all stakeholders						
Customers Investors	Employees Government	Reserve Bank of India and other regulatory bodies	Suppliers and partners	Environment		
			72	IDFC FIRS Bank		

ESG at IDFC FIRST Bank

🔬 Environmental

Infrastructure and facilities

- DC EV charging infrastructure in two large offices in Mumbai, offered free for employee use
- IGBC certification & LEED Certified Gold Standard for multiple large offices; HO certified by WELL.
- IDFC FIRST Bank Tower HO (The Square, BKC) is fully powered by green energy
- Adopted Motion Sensors for lights and introduced Internet of Things (IoT) in our AC systems in multiple offices.
- Optimization of water usage in facilities in key offices, saving over 4,300 KL water every year

EV financing

- 1.46 lakh EV two wheelers financed
- 1000+ EV 3 wheelers financed in Rural for last mile connectivity.
- Leading financier with maximum finance tie ups; introduced industry first end-to-end digital journey on EV financing

Focus on energy and resource efficiency

- Fully digitized customer journeys for multiple products to save paper
- In-store customer awareness for purchase of energy efficient appliances

Environment focused initiatives

- Beach cleanup programme 450 kg of waste collected in a single session
- 900+ saplings planted on World Environment Day, with potential of saving 21 tonnes of CO2 every year

Social

Employee learning and engagement

- ~4.7 lakh learning hours in Q1 FY24
- Holistic employee wellbeing programmes covering physical, mental and financial health

CSR and community programmes

- 3,400+ volunteers activated in Q1 FY24, positively impacting 10,000+ people
- Shwetdhara programme that helps create farmer livelihoods expands total footprint to 450+ villages
- 1001 sessions conducted for rural vocational training programme
- 118 entrepreneurs supported by Junoon programme
- Paediatric Cancer Care to support cancer treatment of children
- Disaster response Support to Odisha Train Crash victims via volunteering for food and water, hygiene kits etc.
- MBA Scholarship programme to support scholars

Growing geographical coverage for customer access

Universal bank, with coverage in 25 states and 3 UTs

Governance

Strong and experienced Board

- Independence: 60% Independent Directors
- 11 Board Committees (majority members are IDs and chaired by IDs)
- Management committees are mapped to respective Board Committees.
- Diverse and relevant skill sets

٩^٢

- Highly competent Board with over 30 years of average experience
- Dynamic and engaged Board, with high frequency of Board meetings
- 100% average Board attendance

Globally aligned disclosures

 For reporting year 2022-23, Sustainability disclosures aligned to global frameworks such as GRI, SASB, Integrated Reporting; and BRSR

Being customer first

Unique customer-friendly services, including fee-free services for customers

Quality of portfolio

- Stringent Credit and Provisioning Policy
- Strong Capital Adequacy, LCR, PCR, Credit Rating

Risk governance

- Strong Risk Management Framework
- Strong Vigilance Mechanism

Information security

• IDFC FIRST Bank Certified with ISO 27001 (Information Security Management System)



ESG Governance, Commitments and Ratings

ESG Governance Structure

Board Level Committee

• Board Committee: Stakeholder, ESG and Customer Relationship Committee - Chaired by Independent Board member

Management Level Committee

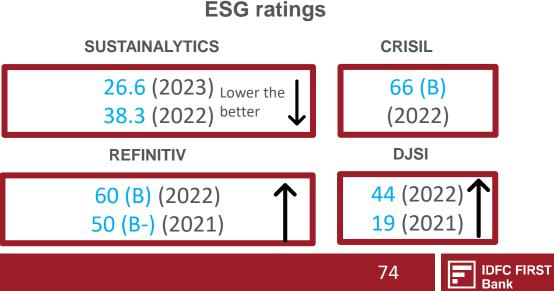
- Chaired by MD & CEO
- Drives the strategic integration of sustainability
- 12 executive members including heads of Group functions

Steering Committee and Working Group

- Specific working groups with cross-functional composition and expertise responsible for delivering on the ESG agenda
- Facilitated by a dedicated ESG team

ESG Commitments

- Official Participant of United Nations Global Compact (UNGC)
- One of the initial official supporters of Task Force on Climate-Related Financial Disclosures (TCFD) in the Indian Banking sector
- One of the first financial institutions in India to be signatory to the Equator Principles
- FY 2023 annual disclosures to be published through the Bank's first Integrated Report, aligned with Int'l IR Framework, GRI and SASB



ESG Awards



ESG Rising Star Award & Sustainability Impact Award May 2023, UBS Forums



Best Bank Leading the way in ESG Apr 2023



Best ESG Initiative to Improve Access to Sanitation Apr 2023



Best CSR Sustainability Award – Economic Times BFSI Excellence Awards Feb 2023



Navabharat BFSI Award Best Sustainable Bank Strategy Oct 2022



Social Impact Bank of the Year Sep 2022



World Finance Organisation Best Corporate Governance, India Jun 2022



Inclusive Finance India Awards - Breaking Ground in WASH Financing Dec 2021



Water.org & Sa-Dhan Awards Oct 2021



CFI Award Best Sustainable Banking Strategy 2021

IDFC FIRST Bank



Section 13: Awards and Recognition



Awards and Recognition



Best Consumer Digital Bank in India, Sept 2021 - Received from Global Finance Magazine





Best Corporate Governance 2023 -World Finance





Best Corporate Governance 2023 - World Finance Innovative Payment Solution of the Year for FIRSTAP 2023 - Gadgets Now **Excellence in BFSI 2023** - by Fun & Joy at Work Dream company to work for HR 2023 - by Fun & Joy at Work Best Corporate Governance, India 2022 - World Finance Corporation Most Innovative Digital Transformation Bank 2022 - The European Most Promising Brand Awards 2022 - ET BFSI Social Impact Bank of the Year 2022 - The European Best Payments & Collections Solution Award 2021 - Asset Asian Awards Best Innovative Payment Solution - Phi Commerce Best Consumer Digital Bank in India – 2021 - Global Finance Magazine Best Wealth management provider for Digital CX - Digital CX Excellence in User Experience – Website - Digital CX **Asia Private Banking Award -** Asia Money Best BFSI Brands in Private Bank Category - ET BFSI Most Trusted Brands of India 2021 - CNBC TV18 Most Harmonious Merger Award - The European Most Innovative Banks - IFTA 2021 Most Trusted Companies Awards 2021 - IBC Outstanding Digital CX - Internet Banking (WM) - Digital CX ET Most Inspiring CEO Award - by Economic Times



IDFC FIRST Bank



We are building a world class bank with:

- Highest levels of corporate governance
- Stable balance sheet growth of ~20-25%,
- Robust asset quality of GNPA less than 2% and net NPA of < 1%
- High teens ROE
- Contemporary technology and
- High levels of Customer Centricity.



Disclaimer

This presentation has been prepared by and is the sole responsibility of IDFC FIRST Bank (together with its subsidiaries, referred to as the "Company"). By accessing this presentation, you are agreeing to be bound by the trailing restrictions.


This presentation does not constitute or form part of any offer or invitation or inducement to sell or issue, or any solicitation of any offer or recommendation to purchase or subscribe for, any securities of the Company, nor shall it or any part of it or the fact of its distribution form the basis of, or be relied on in connection with, any contractor commitment therefore. In particular, this presentation is not intended to be a prospectus or offer document under the applicable laws of any jurisdiction, including India. No representation or warranty, express or implied, is made as to, and no reliance should be placed on, the fairness, accuracy, completeness or correctness of the information or opinions contained in this presentation. Such information and opinions are in all events not current after the date of this presentation. There is no obligation to update, modify or amend this communication or to otherwise notify the recipient if information, opinion, projection, forecast or estimate set forth herein, changes or subsequently becomes inaccurate.

Certain statements contained in this presentation that are not statements of historical fact constitute "forward-looking statements." You can generally identify forward-looking statements by terminology such as "aim", "anticipate", "believe", "continue", "could", "estimate", "expect", "intend", "may", "objective", "goal", "plan", "potential", "proforma", "project", "pursue", "shall", "should", "will", "would", or other words or phrases of similar import. These forward-looking statements involve known and unknown risks, uncertainties, assumptions and other factors that may cause the Company's actual results, performance or achievements to be materially different from any future results, performance or achievements expressed or implied by such forward-looking statements or other projections. Important factors that could cause actual results, performance or achievements to differ materially include, among others: (a) material changes in the regulations governing our businesses; (b) the Company's inability to comply with the capital adequacy norms prescribed by the RBI; (c) decrease in the value of the Company's collateral or delays in enforcing the Company's collateral upon default by borrowers on their obligations to the Company; (d) the Company's inability to control the level of NPAs in the Company's portfolio effectively; (e) certain failures, including internal or external fraud, operational errors, systems malfunctions, or cyber security incidents; (f) volatility in interest rates and other market conditions; and(g) any adverse changes to the Indian economy.

This presentation is for general information purposes only, without regard to any specific objectives, financial situations or informational needs of any particular person. The Company may alter, modify, regroup figures wherever necessary or otherwise change in any manner the content of this presentation, without obligation to notify any person of such change or changes.



79



Thank You



Annexure 1

Performance of the Bank against the stated goals



We are happy to say that the Bank is performing well on the guidance given at the time of the merger.

	Particulars	Dec-18 (At Merger)	Guidance for FY24-FY25	Jun-23 Last quarter	Status
Conital	CET – 1 Ratio	16.14%	>12.5 %	13.70%	On Track
Capital	Capital Adequacy (%)	16.51%	>13.0 %	Last quarter 13.70% 16.96% 46.5% 824	On Track
	CASA as a % of Deposits (%)	8.7%	30% (FY24), 50% thereafter	46.5%	On Track
	Branches (#)	206	800-900	824	On Track
Liability	CASA + Term Deposits<5 crore (% of Customer Deposits)	39%	85%	81%	On Track
	Certificate of Deposits of % of total deposits & borrowings	17%	<10% of liabilities	3%	Achieved
	Quarterly Avg. LCR (%)	123%	>110%	125%	On Track
	Retail, Rural and SME Finance (Net of IBPC)	Rs. 36,927 Cr	Rs. 100,000 Cr	 13.70% 16.96% 46.5% 824 81% 3% 125% Rs. 1,36,066 Cr 79% Rs. 31,421 Cr 	Achieved
A t -	CASA + Term Deposits<5 crore (% of Customer Deposits)	Achieved			
Assets	Wholesale Loans & Advances ¹	Rs. 56,770 Cr	< Rs. 40,000 Cr	Rs. 31,421 Cr	Achieved
	- of which Infrastructure loans	Rs. 22,710 Cr	Nil in 5 years	Rs. 3,758 Cr	On Track

1. Excluding Security Receipts, Loan converted into Equity, RIDF and PTC.



IDFC FIRST

Bank

We are happy to say that the Bank is performing well on the guidance given at the time of the merger.

	Particulars	Dec-18 (At Merger)	Guidance for FY24-FY25	Jun-23 Last quarter	Status
	Top 10 borrowers as % of Total Loans & Advances (%)	12.8%	< 5%	2.7%	Achieved
Asset Quality	GNPA (%)	1.97%	2.0% - 2.5%	2.17%	On Track
	NNPA (%)	0.95%	1.0% - 1.2%	0.70%	On Track
	Provision Coverage Ratio ³ (%)	53%	~70%	83%	On Track
Profitability Return on	Net Interest Margin (%)	3.10%	5.0% - 5.5%	6.33% ¹	Achieved
	Cost to Income Ratio ² (%)	81.56%	55%	71.94%	Estimated to drop to 65% by Q4-FY25
	Return on Asset (%)	-3.70%	1.4-1.6%	1.26%	On Track
	Return on Equity (%)	-36.81%	13-15%	11.78%	On Track

1. Gross of IBPC & Sell-down

2. Excluding Trading Gains

3. Including technical write-offs.

Note: Earnings for Dec-18 are for the quarter, NIM, ROA, ROE are annualized for the corresponding quarter.

Annexure 2

Breakup of the loans & advances with YoY growth



Analysis of Loans & Advances by nature of business (Personal vs Business finance)

Gross Loans & Advances (In Rs. Crore)	Jun-22	Mar-23	Jun-23	YoY (%)	QoQ (%)
Consumer Finance (Personal Finance)	76,407	91,027	97,327	27%	7%
- Home Loan	15,352	19,552	20,139	31%	3%
- Loan Against Property	18,631	20,199	20,103	8%	0%
- Wheels	11,263	14,823	16,365	45%	10%
- Consumer Loans	19,410	19,886	22,329	15%	12%
- Education Loans	269	933	1,285	378%	38%
- Credit Card	2,315	3,510	3,893	68%	11%
- Gold Loan*	88	256	363	312%	41%
- Others	9,078	11,867	12,850	42%	8%
Rural Finance*	14,223	19,181	20,744	46%	8%
SME & Corporate Finance (Business Finance)	40,294	45,728	49,749	23%	9%
- of which CV/CE Financing*	2,040	3,668	4,247	108%	16%
- of which Business Banking*	3,516	5,073	5,354	52%	6%
- of which Corporate Loans	23,970	25,894	27,662	15%	7%
Infrastructure	6,739	4,664	3,758	-44%	-19%
Total Gross Loans & Advances	137,663	160,599	171,578	25%	7%

* Rural Finance, CV/CE Financing, Business Banking, Gold Loans, Home Loans (< Rs. 30 Lacs) largely contribute to the PSL requirements of the Bank and hence are focus areas

- 1. The figures above are net of Inter-Bank Participant Certificate (IBPC) transactions & includes credit substitutes
- 2. Lending to commercial banking businesses and SMEs through working capital loans, business banking, commercial vehicle, trade advances, term loans, security receipts, loan converted to equity etc. have been combined with corporate banking as these are all pertaining to financing businesses.
- 3. Home Loans, vehicle finance, education loans, gold loans, credit cards, car loans etc have been combined under Retail banking as this represents financing to individuals. Loan against property has been retained as part of retail banking as is the convention in the banking system reporting.
- 4. Others include digital lending, revolving credit, retail portfolio buyout etc.



IDFC FIRST

Annexure 3

Background of IDFC FIRST Bank – Merger of IDFC Bank and Capital FIRST



IDFC FIRST Bank was created by merger of IDFC Bank and Capital First

- IDFC FIRST Bank was created by the merger of Erstwhile IDFC Bank and Erstwhile Capital First on December 18, 2018.
- Erstwhile IDFC Bank started its operation as a Bank after demerger from IDFC Ltd, a premier, successful infrastructure Financing Domestic Financial Institution since 1997. The Ioan assets and borrowings of IDFC limited were transferred to IDFC Bank at inception of IDFC Bank.
- Erstwhile Capital First was a successful consumer and MSME financing entity since 2012 with strong track record of growth, profits and asset quality.
- On merger, the Bank was renamed IDFC FIRST Bank.



On merger, 13.9 shares of IDFC Bank were issued for every share of Capital First as part of the merger scheme in December 2018

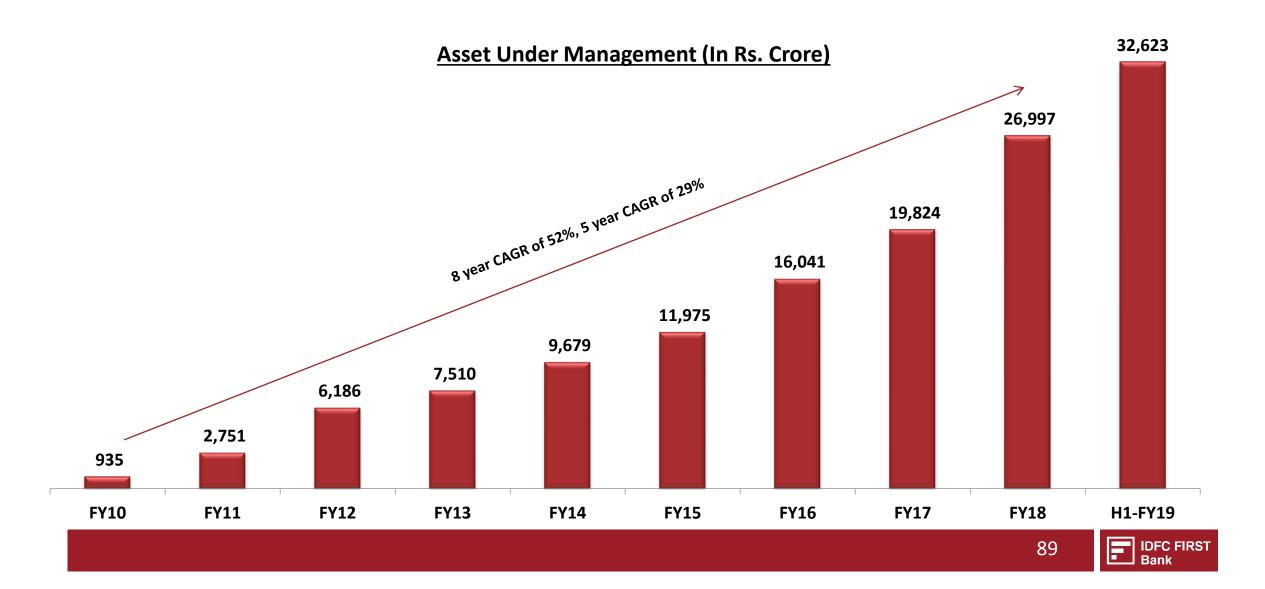


Annexure 4

Since the business model of Capital First is an important part of the business being built in the merged bank, the brief history and the progress of Capital First is being provided for ready reference to investors.

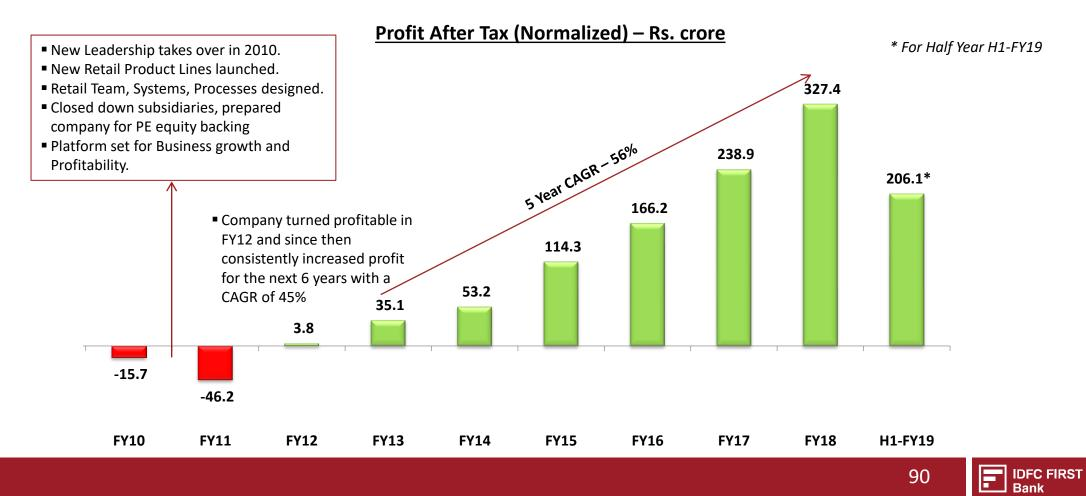


Financial Performance: The Asset Under Management has consistently grown at 5-Year CAGR of 29%



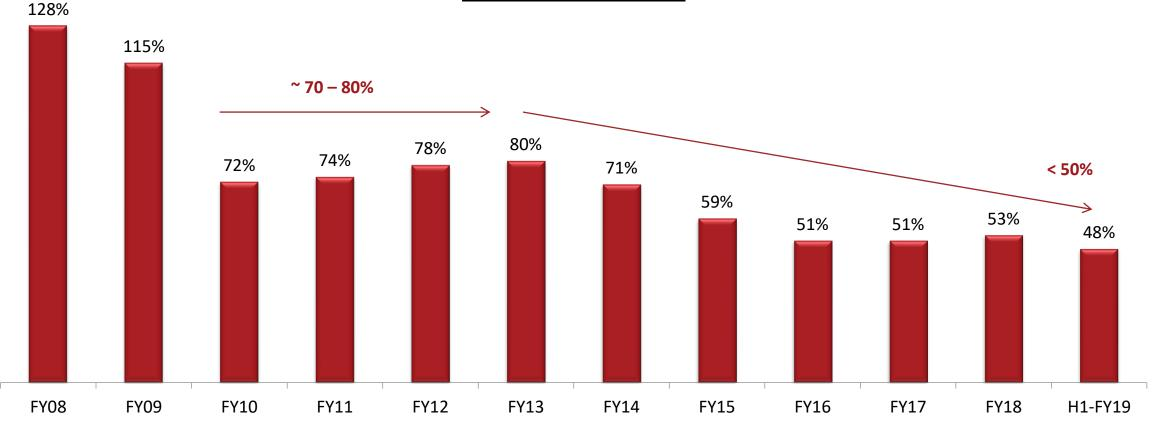
Financial Performance: Yearly Trend of Profit After Tax

In FY 08 and 09, the Company had made losses. Even after the new leadership took over, for two years the company continued to post losses as the building blocks for new age retail lending were prepared. Once the company got scale, Capital First posted a CAGR growth in profits of 56% for last 5 years.



This page is an extract from Capital First investor Presentation of September 2018, which is the last quarter prior to merger. Presented here to demonstrate the capability of the core loan book and the track record of growth and profitability.

The Cost to Income ratio, which was high at ~130% in the early stages of the company, reduced to <50% once the business model stabilized over the years.



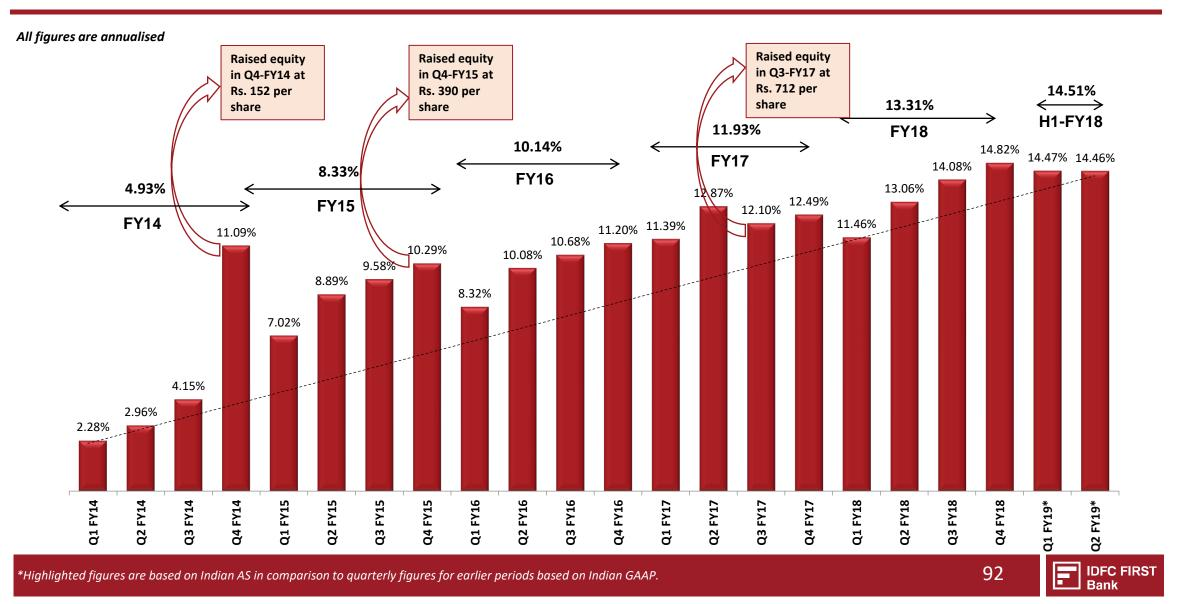
Cost to Income ratio (%)

Bank 91

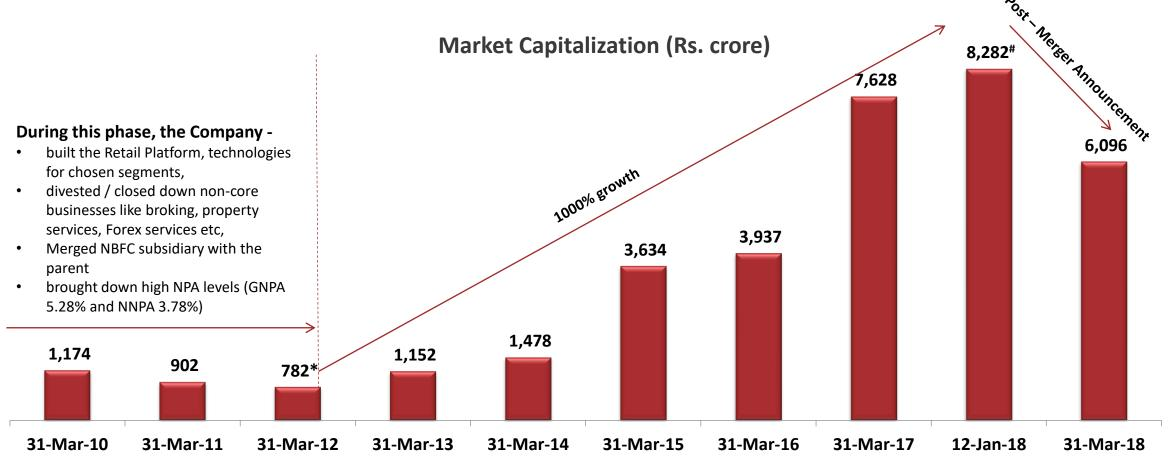
IDFC FIRST

Capital First: the Return on Equity continuously improved over the quarters...

This page is an extract from Capital First investor Presentation of September 2018, which is the last quarter prior to merger. Presented here to demonstrate the capability of the core loan book and the track record of growth and profitability.



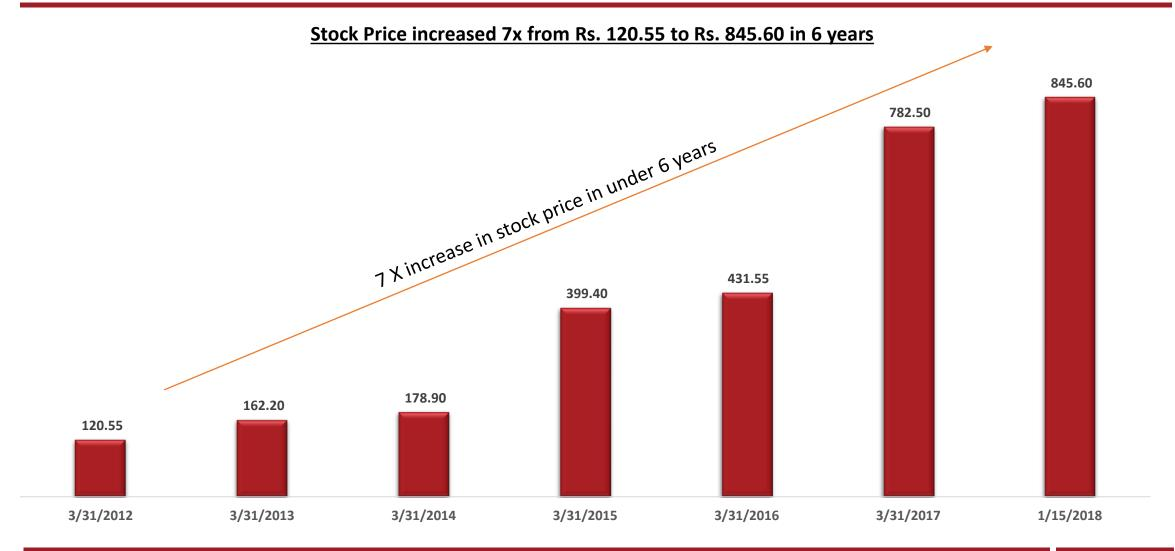
This page is an extract from Capital First investor Presentation of September 2018, which is the last quarter prior to merger. Presented here to demonstrate the capability of the core loan book and the track record of growth and profitability.



* Market Cap as on 31-March-2012, the year of Management Buyout

Market Cap on the day before the announcement of merger with IDFC Bank (Jan 13, 2018).

This page is an extract from Capital First investor Presentation of September 2018, which is the last quarter prior to merger. Presented here to demonstrate the capability of the core loan book and the track record of growth and profitability.



94 IDFC FIRST Bank

Annexure 5

Proforma Financials before merger (H1-FY19)



Pre merger - Proforma Financials of IDFC Bank and Capital First – P&L (H1 FY19)

In Rs. Crore	Erstwhile IDFC Bank (H1 FY 19)	Erstwhile Capital First (H1 FY 19)	Proforma Total (H1 FY 19)
Loans & Advances / AUM	75,332	32,623	1,07,955
Net-Worth	14,776	2,928	17,704
NII	912	1,143	2,055
Fees & Other Income	256	153	409
Treasury Income	31		31
Total Income	1199	1,297	2,496
Орех	1108	616	1,724
РРОР	91	681	772
Provisions	562	363	925
PBT	-471	317	(154)
Key Ratios			
NIM %	1.56%	8.20%	2.85%
RoA at PBT level %	(0.75%)	2.26%	(0.20%)
RoE % (at normalized level)	(4.18%)*	14.51%	(1.21%)
Cost to Income Ratio %	92.41%	47.52%	69.09%

Note: IDFC Bank and Capital First Limited (CFL) were in IGAAP and IND-AS respectively in H1-FY19